

westsussex.gov.uk

Drug Demand Profile - Worthing

November 2024

Public Health and Social Research Unit

Maria Redon Tardio, <u>maria.redontardio@westsussex.gov.uk</u>





Contents

Local Context	3
Population and geography	3
Population demographics	4
Age distribution	4
Ethnicity and nationality distribution	6
Multiple Deprivation and local inequalities	9
Index of Multiple Deprivation (IMD2019)	9
Prevalence	11
Drug Litter	11
Criminal activity and Drug offences	14
BRITISH TRANSPORT POLICE – Drug related incidents	16
Impacts in the community	19
Multiple disadvantage Audit	19
Housing duties and support needs	22
Housing and homelessness support providers	24
Employment and economic inactivity	24
Early Help	26
Children's Social Care	29
School exclusions and suspensions	32
CGL - Referrals from Education for Under 18s	34
Exploitation	35
Youth Justice Therapeutic and Family Interventions	36
Probation Services	38
CGL – People in structured treatment	40
Naloxone provisions	43
Impacts on health	47
Accident and Emergency attendances	47
Ambulance attendances	51
Deaths related to substance misuse	54
Community Engagement	56
Professionals' Survey	56
Residents' Survey	65
CGL – Service Users' Survey	71
'Serious Violence in West Sussex' School Survey	77
Dissemination Plan	80



Local Context

In 2021 the UK Government published a 10-year drugs strategy "From harm to hope: A 10 year drugs plan to cut crime and save lives". As a result of the new strategy, it was required that every local authority have a strong partnership that brings together all the relevant organisations and key individuals. The West Sussex Drug and Alcohol Partnership (WSDAP) was created with a statutory duty to follow the new national drug strategy: breaking drug supply chains, delivering a world-class treatment and recovery system and achieving a generational shift in the demand for drugs.

The WSDAP understand that to reduce local demand for drugs, it is necessary to work with local partnerships to conduct research activities to create local area profiles of resilience and risk factors of substance misuse for the diverse local geographies across the county, with the ambition to assign partnership leads to the identified priority areas of work resulting from such profiles.

For a better understanding of the results in this report, it is important to have a clear picture of Worthing population characteristics and its community. Once we know the local context of the study, it should help us to describe and explain some of the analysis and conclusions on this report.

To understand Worthing local context we need to focus on:

- Population and geography
- Population demographics
- Multiple Deprivation and local inequalities

Population and geography

Worthing is on the South East region of England and is a local government borough council in West Sussex. It is on the South coast of England and bordering with Arun to the North and West and Adur to the East. It is well connected to London and other neighbouring areas by road and rail lines. Brighton and Hove are to the East, and Portsmouth and Southampton to the West. London is 90 minutes away by direct rail line.

Worthing has an area of 32.4 Km² with 111,338 people and a population density of 3,424 people per Km²; Worthing is the 6th most densely populated of the South East's 64 local authority areas.

All areas in Worthing are classified as Urban and 57% of households in Worthing have access to a Hospital within 30 minutes using public transport or walking and 100% when they are going by car. To access the GP, 100% of the population can do it within 30min by public transport or walking¹.

At the time of the 2021 Census, 882,700 people² lived in West Sussex of which 111,300 lived in Worthing. Between 2011 and 2021, the population in Worthing increased by 6.4% this was lower than the South East growth (7.5%). The median age was 44 years, an increase by 2 years compared to 2011 census; the biggest increase in population has been for the groups of age 50 and over (Figure 1), while the group aged 35 to 49 has reduced.

¹ Source: SHAPE - Shape (shapeatlas.net)

² Source: ONS, UK Census 2021



The life expectancy at birth for males is 79.6 years and in females is 83, below to West Sussex figures (80.6 and 84.1 respectively)³.

25,000 20,000 15,000 10,000 Aged 0 to 14 years Aged 15 to 34 years Aged 35 to 49 years Aged 50 to 64 years Aged 65 years and

Figure 1: Worthing - Population in 2021 and 2011

Source: ONS, UK Census 2011, 2021

Population demographics

This profile uses a variety of information only available from the Census, such as data on ethnicity, language, so have used the last figures from the 2021 UK census, which are still relevant for the purpose of our analysis.

There are approximately 111,338 people in Worthing, an increased by 6.4% compared with 2011 UK census. The average growth for the South East has been 7.5% and 9.4% for West Sussex.

Table 1: West Sussex 2021 population by districts and boroughs

Population	Adur	Arun	Chichester	Crawley	Horsham	Mid Sussex	Worthing	West Sussex	South East	England
2011	61,182	149,518	113,794	106,597	131,301	139,860	104,640	806,892	8,634,750	53,012,456
2021	64,544	164,892	124,068	118,493	146,778	152,566	111,338	882,676	9,278,065	56,490,048
Change	3,362	15,374	10,274	11,896	15,477	12,706	6,698	75,784	643,315	3,477,592
% Change	5.5%	10.3%	9.0%	11.2%	11.8%	9.1%	6.4%	9.4%	7.5%	6.6%

Source: ONS, UK Census 2011, 2021

If we compare Worthing with nearby areas in West Sussex, the population has increased more in Worthing than Adur (5.5%) but lower than Arun (10.3%).

Age distribution

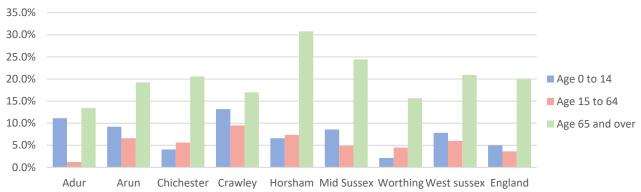
When we analyse the percentage change by age, in Worthing, the age group of 65 or over has increased the most by 15.7% while the group with smaller growth has been for the age 0 to 14 with 2.1%, below the England average of 5%.

4

³ Source: <u>https://fingertips.phe.org.uk</u>



Figure 2: 2011-2021 Population Percentage Change by Age Group West Sussex



Source: ONS, UK Census 2011, 2021

If we compare the data from the 2011 Census with the 2021 Census (Figure 3), we can see how the population has changed. In recent years we can see how the population is aging at higher rate than new births. We also can see that as life expectancy for women is higher than men, the proportion of the population of women aged 85 years or over is 2.3% compared to men 1.3%.

Figure 3: 2011-2021 Population Percentage Change by Age Worthing



Source: ONS, UK Census 2011, 2021



Figure 4: 2011-2021 Population Percentage Change by Age England



Female 2021 Male 2021
Female 2011 Male 2011

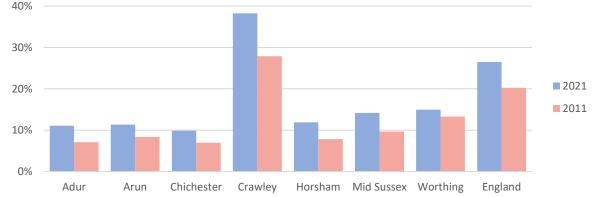
Source: ONS, UK Census 2011, 2021

If we compare the population pyramids between Worthing and England (Figures 3 and 4), we can see that Worthing has lower proportion of population between 15 and 29 and a bigger proportion of population between 70 -79. In both cases, the number of births has been reduced in recent years, but more pronounced in Worthing.

Ethnicity and nationality distribution

Minority ethnic communities in West Sussex are increasing across all seven districts and boroughs, of note Crawley, the percentage of the population from an ethnic minority has increased by over 10% in the last 10 years (Figure 5). Worthing is the locality in West Sussex where BAME community has growth the least with 1.7% increase. The minority group with bigger increase in representation has been 'Other White non UK ethnicity' from 4.3% of population in 2011 to 6.3% in 2021.

Figure 5: West Sussex - BAME composition 2011 - 2021 (Includes 'White Irish', 'Gypsy/Traveller', 'Roma' and 'Other white'.



Source: ONS, UK Census 2011, 2021



If we analyse the population by country of birth, 12% of the population was born outside the UK, the majority from EU countries (6.7%). From people born outside the UK, the vast majority are aged between 25 and 64 years (Figure 6).

100% 80% 60% ■ Aged 65 years and over 40% ■ Aged 25 to 64 years ■ Aged 16 to 24 years 20% Aged 15 years and under 0% United EU countries Non-EU Africa Middle East The Antarctica Kingdom countries and Asia Americas and Oceania and the Caribbean

Figure 6: Worthing - Age population by country of birth

Source: ONS, UK Census 2011, 2021

Analysing the level of education of those born outside the UK (Figure 7) we can see the proportion with Level 4 (e.g., university education) or above is higher than the population born in UK, especially people born in The Americas and the Caribbean.

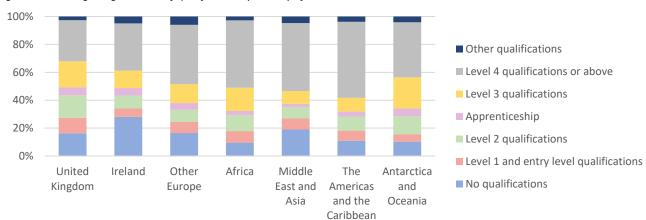


Figure 7: Worthing – Highest level of qualification by country of birth

Source: ONS, UK Census 2011, 2021

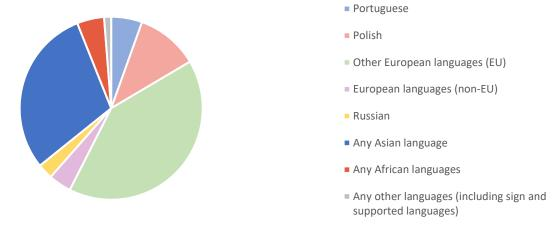
People living in Woething coming from outside the UK are more likely to be between 25 to 64 years old, with a higher level of education.

First language

In there are a variety of main languages spoken and 5% of the population do not have English as their main language. Polish is the second main language spoken. Also, there is a big proportion of the population from Asia with 1.7% overall population speaking any kind of Asian language.



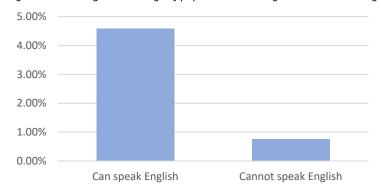
Figure 8: Worthing – Main language spoken rather than English.



Source: ONS, UK Census 2011, 2021

In the figure below, we can see the proficiency in English in Worthing, English is the main language for 95% of the population. From all of those with a different main language, 14% cannot speak English with represents 0.75% overall population.

Figure 9: Worthing – Percentage of population with English as a second language



Source: ONS, UK Census 2011, 2021

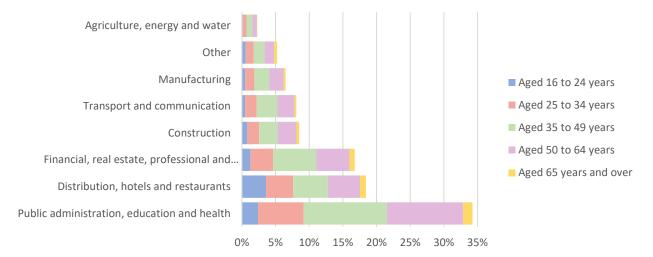
Economy in the area

The distribution of Worthing economic activity is similar to the other Districts and Borough of West Sussex. In Worthing the main economic activities are those relevant to public administration, education and health and represents nearly 34% of the economy, higher than the average for West Sussex (29%). The second industry most important for Worthing is distribution and hospitality.

If we analyse the economic activities by age, most of the population in employment aged 16 to 24 are working in hospitality and distribution while those aged over 35 are working on public administration, education and health. See figure 10.



Figure 10: Worthing – Economic Industry by Age



Source: ONS, UK Census 2011, 2021

Multiple Deprivation and local inequalities

There are different social factors that have an impact in substance misuse, from housing and employment to mental health and access to different services and living in a deprived area. By analysing the context of deprivation in local communities we can understand these wider determinants of inequality.

Index of Multiple Deprivation (IMD2019)⁴

The Index of Multiple Deprivation (IMD) is the official measure of relative deprivation in England. It is based in 39 separate indicators, organised across 7 domains of deprivation which are combined and weighted to calculate the Index of Multiple Deprivation. The result is an overall measure of multiple deprivation experienced by people living in an area and is calculated for every neighbourhood area in England.

IMD divides England into small areas (called Lower Super Output Areas referred to as LSOAs) of approximately 1500 people and each area is ranked with a value between 1st (most deprived area) to 32844th (least deprived area). The map below shade areas according to decile grouping, with the most deprived 10% of neighbourhoods shaded dark blue, the least deprived 10% shaded light yellow.

Worthing has 65 LSOAs, and the most deprived area in Worthing ranked nationally as the 3779th most deprived area in England. The least deprived area ranked nationally as the 31735th most deprived area in England.

9

⁴ Source: English indices of deprivation 2019 - GOV.UK (www.gov.uk)

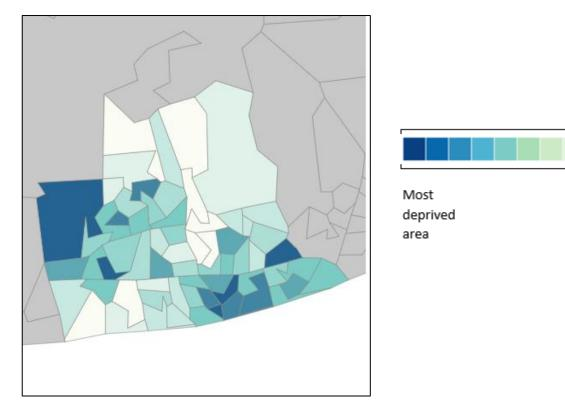


Least

area

deprived

11: Worthing - by IMD areas⁵.



In total Worthing has 5 LSOAs within the 20% most deprived neighbourhoods in England.

When analysing the most deprived area across the seven domains, the area has scored poorly in relation to Employment, Crime, and Living Environment ranked in the decile 1, Health and income have also ranked poorly, in the decile 2 and Education in the decile 3.

Looking across all the various domains of deprivation, Worthing ranked poorly on living environment with 27 LSOAs ranked in the decile 3 and below. Worthing ranked better on issues such as crime and income.

-

⁵ Source: Microsoft Power BI



Prevalence

The following data will aim to describe the scale of drug activity in Worthing.

Drug Litter

Worthing Borough cleansing team keeps the streets safe cleaning drug litter. When drug litter is found, the team keeps a log of the drug litter where specifies where the drug litter was found, the type of drug litter and quantity. Thanks to that we can have a better understanding of the level of drug activity in Worthing. This data will not provide a complete picture of the level of drug use in the community, not even all public drug use or drug litter findings.

For our analysis, we could have access to the drug litter records from 1st January 2020 to 31st December 2023, during this time 1,067 records of drug litter were logged by the cleansing team, 2022 was the year with the highest number of records and 2021 was the year with less records.

The number of drug litter records varied by month each year, in 2023 there were more records in summer months, while in 2022 November and December were the months with more records. May is the month with the fewest records over the period.

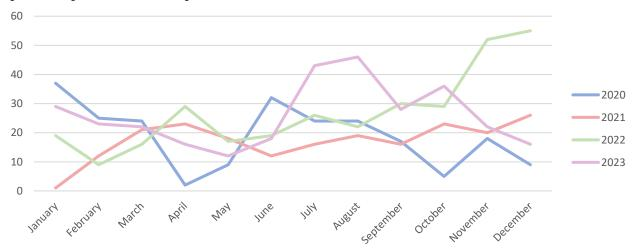


Figure 12: Drug litter records Worthing 2020 – 2023

Source: Worthing Borough Council

The records also make reference of the type of drug litter found; Worthing cleansing team logs the drug litter using a 15 categories code and they also record the quantity.



Table 2: Drug litter records by type of drug litter 2020 – 2023

	20	20	20)21	20)22	2023	
Type of drug litter	Records	Quantity	Records	Quantity	Records	Quantity	Records	Quantity
1 - Drinks cans or foil								
containers, may be								
discoloured by heat	6	9	4	5	4	15	5	5
2 - Spoons - burnt or								
discoloured by heat	16	27	13	21	32	100	10	24
3 - Pipes, all shapes, sizes and								
materials	4	4	2	4	2	6	1	1
4 - Cigarette papers or ripped								
packs	9	39	4	26	16	64	5	36
5 - Foil with burn mark down								
the middle	6	11			1	5	2	9
6 - Shredded cigarettes	5	24	2	4			2	3
7 - Squares of papers (folded								
to form a small envelope)	6	17	8	29				
8 - Syringes, barrels and								
needles	75	276	54	199	142	401	79	167
9 - Plastics bags, corners of								
plastic bags, small "Ziplock"								
bags	14	67	16	72	57	184	70	143
10 - Aerosol cans, butane gas								
containers	74	3516	92	1591	55	364	123	255
11 - Small phials and bottles	5	12	4	9	6	9	2	7
12 - Small colourfully								
"branded" packets used to								
hold NPS	3	10	4	6	5	8	7	87
13 - Small (harm reduction)								
foil water dishes used in								
preparing injections	2	2	2	3	1	3	1	1
14 - Blister packs of over								
counter cold/flu -								
antihistamine capsules	1	14	1	10	1	2	4	11
Grand Total	226	4,028	206	1,979	322	1,161	311	749

Source: Worthing Borough Council

The table above shows the number of times the cleansing team has found every type of drug litter and also the number of pieces found.

The three main types of drug litter found are type 8 (Syringes, barrels and needles), drug litter type 10 (Aerosol cans, butane gas containers) and the third most recorded drug litter is type 9 (Plastics bags, corners of plastic bags, small "Ziplock" bags). The drug litter type 8 was more recorded in 2020 and 2022 while the drug litter type 10 was more recorded in 2021 and 2023.

If we pay attention to the quantity recorded for each type of drug litter, aerosol cans, butane gas containers were by far the most common drug litter found, in 2020 and 2021 was the 87% and 80% of all drug litter found.

Some types of drug litter were found in big quantities, could indicate that the drug referring to that type of litter could be consumed in big groups of people or is a hotspot area. As average, the cleansing team recorded 16 aerosol cans, butane containers, every time they record this type of drug litter, while number 8, the second drug litter with most quantities (Syringes, barrels and needles) was recorded, as average, 3 pieces of drug litter. The drug litter type 12 (Small colourfully "branded" packets used to hold NPS) had an average of 6 pieces every time recorded.



The majority of findings were recorded in Central ward over all the period analysed, especially in parks. Tarring had 3 times more drug litter records in 2023 than in 2022.

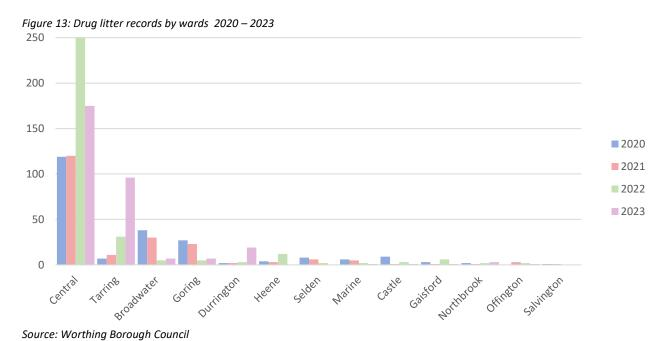
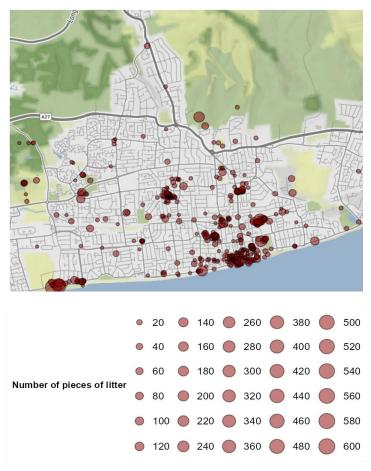


Figure 14: Drug litter records in Worthing 2020 – 2023 (Quantity)



Source: Worthing Borough Council



Criminal activity and Drug offences

Below we can find the drug related crime recorded by Sussex Police from January 2020 to December 2023 in Worthing. Worthing has been compared with other areas in West Sussex.

During the period analysed, there were 1,424 offences recorded as drug crime by Sussex Police. 2020 was the most active year while 2022 was the least active. The number of offences varies by month, as seen in the figure below.

Figure 15: Offences recorded as "drug crime" by Sussex Police 2020-2023

Source: data.police.uk/data/

The ward with the highest number of offences recorded as "drug crime" was Central with nearly a third of all drug offences recorded.

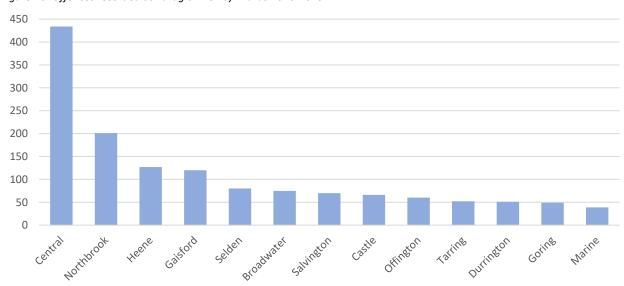
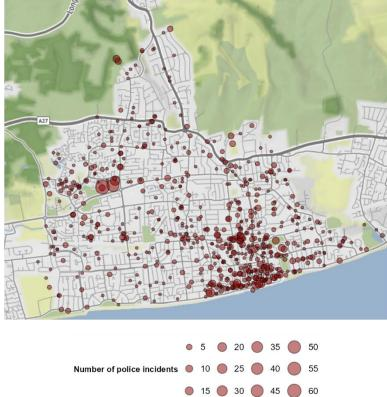


Figure 16: Offences recorded as "drug crime" by Wards 2020-2023

Source: data.police.uk/data/



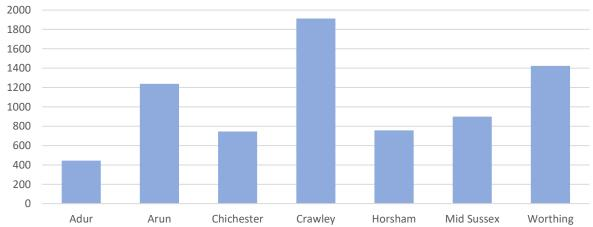
Figure 17: Map of offences recorded as "drug crime" by Sussex Police 2020-2023



Source: data.police.uk/data/

If we compared the drug offences from Worthing with the rest of West Sussex, Worthing is the second area with more drug offences. Crawley stands out as the locality with the highest number of offences. It should be noted that higher levels could reflect specific local programmes and initiatives, such as the "Clear, Hold, Build" programme in Crawley.

Figure 18: Drug offences – West Sussex 2020-2023



Source: data.police.uk/data/



BRITISH TRANSPORT POLICE – Drug related incidents

In addition to the information from Sussex Police, it is helpful to understand drug related offences recorded by British Transport Police (BTP). Train lines are used to transport drugs, including as a method of transport used by county lines.

British Transport Police (BTP) have provided information of drug related incidents for the period 1st January 2020 to 31st December 2023.

Over the period analysed, BTP has 160 drug related incidents in West Sussex. 2022 was the year with more incidents, twice as many cases than 2021. From 2022 to 2023 drug incidents reduced by 20%. In this period, Worthing had 80 cases of which 42 were in 2022 and 30 in 2023. 50% of drug incidences in West Sussex came from Worthing.

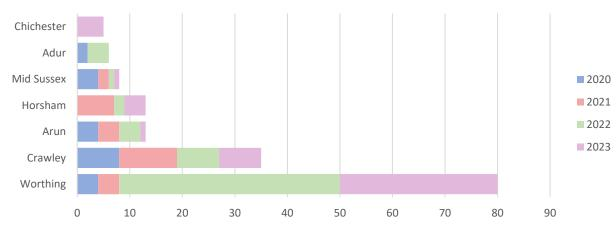


Figure 19: BTP – Drug related incidents West Sussex 2020 - 2023

Source: BTP

All the incidents recorded in Worthing are recorded around Worthing Railway Station with 2 of those records being in Worthing Railway car park in 2023. The number of incidents in Worthing in 2020 and 2021 were similar to other areas in West Sussex but from 2022 Worthing has seen an increase on drug related incidents and went from 4 cases in 2020 and 2021 to 42 cases in 2022 and 30 in 2023.

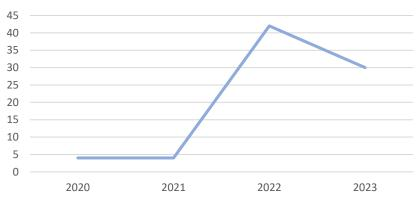


Figure 20: BTP - Drug related incidents Worthing Railway Station 2020 - 2023

Cannabis (in the form of resin, plant or sativa) was recorded in 56 incidents, the other incidents BTP referred as Cocaine in 6 cases, Diamorphine in 2 cases and "Other drug paraphernalia"; similar to West Sussex where cannabis (and derivates) represent 71% of incidents.



Table 3: BTP – Drug recorded in BTP incidents 2020-2023

Drug Description	2020	2021	2022	2023
Cannabis (and derivates)	3	4	30	19
Cocaine (including crack)	0	0	3	3
Diamorphine (Heroin)	0	0	2	0
Suspected Class A	0	0	1	0
Suspected Class B	0	0	1	0
Other drug paraphernalia	0	0	2	0
Unknown	1	0	2	8
Other medication/Prescription drugs	0	0	1	0

Source: BTP

Offences - by Demographic Background

Note: Due to small numbers for reasons of confidentiality, we have received the data for West Sussex overall and not by district and borough.

By age, on the figure below, we can see how the younger people account for most of the drug incidents.

The age band under 19 gather most incidents over the period, 2022 was the year with more incidents (18) but 2021 the year with higher proportion (42%).

The age band 20 to 29 has the most incidents recorded in 2022 (25 incidents and 41% of incidents on that year).

50 40 2023 **2022** 30 2021 20 2020 10 0 Under 19 20 to 29 30 to 39 40 to 49 50 to 59 Not known

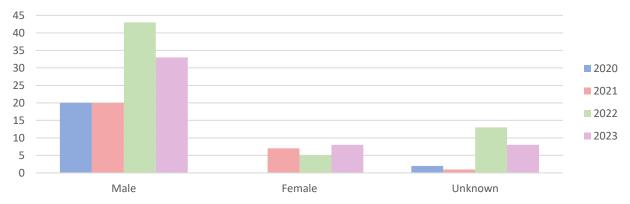
Figure 21: BTP – Drug related incidents by age West Sussex 2020 - 2023

Source: BTP

By gender, males represent the 72.5% of all drug related incidents, females are the 12.5% and the rest are unknown. From 2022, despite the number of incidents for males increasing, the percentage of males on drug incidents are reducing due to females and unknown raising.



Figure 22: BTP – Drug related incidents by gender West Sussex 2020 - 2023



Source: BTP

Key points:

- From 1st January 2020 to 31st December 2023, Worthing cleansing team has recorded drug litter 1,067 times with over 7,700 pieces of drug litter.
- The three main types of drugs found are the drug litter type 8 (Syringes, barrels and needles), drug litter type 10 (Aerosol cans, butane gas containers) and the third most recorded drug litter is type 9 (Plastics bags, corners of plastic bags, small "Ziplock" bags).
- Some types of drug litter were found in big quantities, could indicate that the drug that generates
 this type of litter is consumed in big groups of people or there is a hotspot area of drug use. 16
 pieces are recorded as average every time that "Aerosol cans, butane gas containers" is
 recorded, and for "Small colourfully "branded" packets used to hold NPS" 6 pieces are recorded
 as average.
- The majority of findings were recorded in Central ward over all the period analysed. The main place where drug litter is found is in parks.
- From January 2020 to December 2023 there were 1,424 offences recorded as drug crime by Sussex Police in Worthing. The ward with the highest number of offences recorded as "drug crime" was Central with nearly a third of all drug offences recorded.
- British Transport Police recorded 160 drug related incidents in Worthing between 2020 to 2023, The main station identified was Worthing Railway Station.
- From 2022 Worthing has seen an increase on drug related incidents and went from 4 cases in 2020 and 2021 to 42 cases in 2022 and 30 in 2023.
- Cannabis (and derivatives) were recorded in 56 incidents.
- Using data at a West Sussex level, we know that young males account for most incidents.



Impacts in the community

Multiple disadvantage Audit

A multiple disadvantages audit is completed each quarter by West Sussex housing support teams, the local housing authority as well as homelessness and housing service providers capture information about co-occurring needs alongside housing situation/ homelessness.

From April 2021 until December 2023, West Sussex housing support team received a total of 6,085 clients data returns from local housing authority, homelessness, and housing service providers. (Note: Some clients would have been included in multiple quarterly reports, as they were still engaging with housing support services).

In the table below we can see the data returns and of note, how many had substance misuse recorded as a need and how they compared to West Sussex. Due to how the system is recording the information, we couldn't analyse the data returns for Adur and Worthing separately.

Table 4: Clients' returns with substance misuse received by changing futures

			West Sus	sex	Adur	and Wortl	hing
		Substance Misuse	%	Total Clients	Substance Misuse	%	Total Clients
2021	April - June	295	56.19%	525	102	75.56%	135
2021	July - Sep	331	59.00%	561	110	79.14%	139
	Jan - Mar	410	70.93%	578	123	80.92%	152
2022	April - June	386	59.57%	648	119	79.33%	150
2022	July - Sep	385	61.60%	625	139	78.09%	178
	Oct - Dec	191	61.02%	313	103	68.67%	150
	Jan - Mar	361	57.21%	631	106	67.52%	157
2022	April - June	370	58.92%	628	96	60.00%	160
2023	July - Sep	406	55.54%	731	114	67.46%	169
-	Oct - Dec	461	54.56%	845	98	58.68%	167
	Grand Total	3596	59.10%	6,085	1110	71.29%	1,557

Source: Changing Futures

From the beginning of the period analysed, the multiple disadvantage audit shows that Adur and Worthing had a bigger percentage of returns which noted a substance misuse problem although over the period this percentage has been reducing.

From all returns received by the programme with or without substance misuse, 78% are from males and 22% from females.

If we focus just on the clients with a substance misuse need identified we can see that over the period, for West Sussex, the percentage of clients known to treatment services has been relatively stable and neither has



improved the percentage of clients engaging with treatment. In Adur and Worthing, the percentage of clients known to treatment services is higher than West Sussex and the percentage of clients with opiate substitution prescription has increased slightly.

Table 5: Clients with substance misuse received by changing futures known or engaged to treatment services

			Wes	st Sussex			Adur an	d Worthing	
		Substance Misuse	% Known to services	% Engaging with treatment	% Opiate substitution prescription	Substance Misuse	% Known to services	% Engaging with treatment	% Opiate substitution prescription
2021	April - June	295	0.00%	35.93%	20.00%	102	64.71%	35.29%	26.47%
2021	July - Sep	331	0.00%	39.88%	22.36%	110	67.27%	40.91%	23.64%
	Jan - Mar	410	60.24%	36.34%	21.46%	123	64.23%	36.59%	25.20%
2022	April - June	386	63.21%	30.05%	22.02%	119	62.18%	34.45%	26.89%
2022	July - Sep	385	54.29%	34.29%	24.68%	139	68.35%	32.37%	28.06%
	Oct - Dec	191	57.07%	35.08%	24.08%	103	61.17%	36.89%	30.10%
	Jan - Mar	361	50.42%	34.90%	22.44%	106	66.04%	37.74%	32.08%
2022	April - June	370	51.35%	35.95%	21.35%	96	62.50%	33.33%	29.17%
2023	July - Sep	406	68.23%	33.50%	20.94%	114	68.42%	35.96%	30.70%
	Oct - Dec	461	63.77%	31.02%	19.31%	98	62.24%	35.71%	29.59%
	Grand Total	3596	58.99%	34.48%	21.72%	1110	64.86%	35.86%	28.11%

Source: Changing Futures

75.8% of females with substance misuse in Adur and Worthing are known to treatment services, while for males the percentage drops to 61.9%, similar value for West Sussex (females 74.1% and males 61.8%)

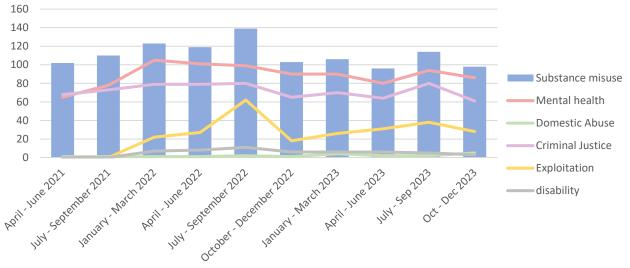
Multiple disadvantages

In the graph below, we can see what other disadvantages people with housing problems and substance misuse are facing. Mental health issues were identified in 80% of returns of people with substance misuse. The second biggest issue identified was having a history of offending (65% of returns). Exploitation is affected on 22.7% of returns for Adur and Worthing, while for all of West Sussex, exploitation is affected on 16.7% of returns with substance misuse identified.

42% of returns (with substance misuse) identifying exploitation for West Sussex are from Adur and Worthing.



Figure 23: Adur and Worthing returns with multiple needs



Source: Changing Futures

There were 888 returns from clients with substance misuse and mental health problem, of those, just 18% of returns were having treatment for both issues at the same time, and 38% of returns are not getting any treatment for mental health or substance misuse.

Table 6: Adur and Worthing clients returns with substance misuse and mental health - treatment

Age	Mental health issues and Substance misuse	Just in Substance Misuse treatment	Just in Mental Health treatment	Both	Neither	Unknown MH or SM treatment
18-24	35	0	11	6	16	2
25-40	398	82	70	88	132	26
41-60	403	70	86	58	167	22
61-79	51	2	8	11	22	8
Grand Total	888	154 (17%)	175 (20%)	163 (18%)	337 (38%)	58 (7%)

Source: Changing Futures

Changing Futures

Changing Futures is a programme carried out in Sussex with the objective of improving the lives of those experiencing multiple disadvantages in Sussex. Multiple disadvantage or multiple complex/compound needs is defined by the programme as people who experience three or more of:

- homelessness,
- current or historical offending,
- substance misuse,
- domestic abuse
- and mental ill health.

As of August 2024, there have been a total of 226 clients nominated for support from the Changing Futures Programme, and of those, 132 were accepted to received support, unfortunately we do not have the information by local area.



The most common combination of compounding needs for individuals accepted onto the Changing Futures caseload were Housing issues, Substance misuse, Mental health issues with histories of Offending behaviour and Domestic violence (27%).

Table 7: Matrix of compounding needs for individuals accepted onto Changing Futures caseload Nov '22 - Aug '24

Mental Health issues	Domestic Violence	Substance Use issues	Offending Behaviour	Homelessness or Housing issues	Individuals	% of all referrals
MH	DV	SU	ОВ	НН	36	27.3%
MH		SU		НН	24	18.2%
МН		SU	ОВ	НН	20	15.2%
МН	DV	SU		НН	19	14.4%
MH	DV			НН	12	9.1%
MH	DV	SU			5	3.8%
МН	DV	SU	ОВ		5	3.8%
	DV	SU		НН	3	2.3%
МН			ОВ	НН	<3	n/a
МН	DV		ОВ	НН	<3	n/a
МН				НН	<3	n/a
	DV	SU	ОВ	НН	<3	n/a
		SU	ОВ	НН	<3	n/a
	DV	SU			<3	n/a
n = 126	n = 84	n = 115	n = 67	n = 121	132	100.0%

Source: Changing Futures

95% of people who were accepted experienced poor mental health as a need at the time of nomination, 92% were experiencing homelessness, 87% had a substance use need, 64% were experiencing domestic violence and/or abuse and 51% of all clients nominated had current/historical contact with the criminal justice system.

Housing duties and support needs

The Department for Levelling up, Housing and Communities (now the Ministry for Housing, Communities and Local Government) publish returns from local housing authorities (districts and boroughs) on the number of households owed a homelessness duty under the Homelessness Reduction Act 2017, this information can be further broken down by the support needs of households.

In Worthing there were 1,529 households owed a duty between 2020/21 to 2022/23. Some households owed a duty in one year could have represented in a subsequent year.

Overall, 1,052 were recorded as having support needs (69%). Drug dependency needs were recorded in 11% of these households over the period.



Table 8: Number of households owed a homelessness duty

Total number of households assessed	2020-21	2021-22	2022-23
Total households assessed as owed a duty	470	518	541
Total households with support need(s) owed a duty	281	384	387
Percentage of assessed households having support needs	60%	74%	72%
(Total number of support needs for those owed a duty)	409	627	633
Drug dependency needs (%)	30 (11%)	44 (11%)	44 (11%)

Source: Department for Levelling Up, Housing & Communities

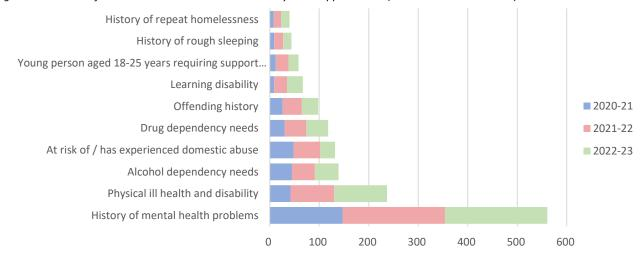
In the figure below we can see how drug dependency needs are the fifth highest need recorded over the period for households owed a duty. 2022/23 was the year with the highest number of needs recorded and drug dependency needs were recorded in 11% of households.

Other needs recorded over the period were:

- history of mental health problems (53%),
- physical ill health disability (23%),
- at risk or history of domestic abuse (13%),
- history of offending (9%),
- alcohol dependency need (13%).

Overall, 654 households had one recorded need (62%), 265 households had two needs recorded (25%), and 133 households had three or more needs (13%).

Figure 24: Number of households owed a homelessness duty with support needs (10th most recorded needs)



Source: Department for Levelling Up, Housing & Communities



Housing and homelessness support providers

Turning Tides provides a range of homeless support services covering Adur, Worthing, Littlehampton, Horsham and Mid Sussex and is one of the main housing support services operating in West Sussex.

As of January 2024, 360 individuals engaged with Turning Tides reported having a current or historic drug or alcohol misuse issue, where 156 were using said substance every/almost every day, and a further 39 using substances multiple times a week.

Most commonly taken were: alcohol (77 individuals using daily); crack/cocaine (40 individuals using daily); cannabis (40 individuals using daily); and heroin (33 individuals using daily).

Forty-six of these individuals were polysubstance users, particularly being heroin, crack, and alcohol.

Table 9: Substances used and frequency of use amongst clients

	Every day / almost every day	Frequently each week	Once or twice a month	Once every couple of months	Once or twice a year	Unknown / no data	Current use total	All historic use
Alcohol	77	19	12	8	8	5	129	152
Crack / cocaine	40	12	13	8	3	11	87	106
Cannabis	40	12	7	0	3	10	72	81
Heroin	33	4	5	3	3	6	54	71
Amphetamines / speed	<3	0	3	0	0	0	5	5
Benzodiazepines	3	<3	0	0	0	0	5	5
Ketamine	3	0	0	0	0	0	3	3
New psychoactive subs	<3	0	<3	0	0	0	<3	<3
Crystal Meth	0	0	0	0	0	0	0	<3
Mushrooms	0	0	<3	0	0	0	<3	<3
Prescription drugs	5	<3	0	0	0	<3	9	10

Source: Turning Tides

Employment and economic inactivity

Job Centre Plus are responsible for managing claims and payment of Jobseeker's Allowance, Incapacity Benefit, Employment and Support Allowance and Income Support.

It is not currently possible to assess numbers of individuals with substance misuse or housing issues within the data, but unemployment and Job Centre Plus activity may be indicative of underlying vulnerabilities in the community.

As August 2023, Worthing had a total of 111 Job seeker's allowance claimants, of which 27% were of the duration of 5 years and over.



Table 10: Job seeker's allowance claimants and duration of current claim (Aug 2023)

Duration of Current Claim	Up to 3 months	3 months up to 6 months	6 months up to 1 year	1 year and up to 2 years	2 years and up to 5 years	5 years and over	All JSA claims
Adur	43	8	8	-	-	29	81
Arun	98	25	25	6	18	40	205
Chichester	38	27	6	-	8	38	123
Crawley	80	22	12	6	14	54	186
Horsham	59	30	13	5	5	12	115
Mid Sussex	73	18	14	8	12	6	130
Worthing	48	16	7	6	5	30	111
West Sussex	439	146	85	31	62	200	951

Source: JCP Performance data

The Office for National Statistics estimate **local unemployment rates**, by examining the proportion of economically active people aged 16 years and over without a job, who have been actively seeking work within the last four weeks and are available to start work within the next two weeks.

Locally, unemployment has been running steady at four percent over the past several years, similar to the rest of West Sussex.

Economic inactivity is a measure of the proportion of people aged between 16 and 64 years who are not in employment but do not meet the internationally accepted definition of unemployment because they have not been seeking work within the last four weeks or they are unable to start work in the next two weeks.

Over the county, this typically ranged from between 15% to 25%. The Worthing inactivity rate has increased in recent years and in the last three year average 2020/22 was 20%.

Adur

Arun

Chichester

Crawley

Horsham

Mid Sussex

Worthing

2010-12 2011-13 2012-14 2013-15 2014-16 2015-17 2016-18 2017-19 2018-20 2019-21 2020-22

Figure 25: Economic inactivity rate (3 year rolling averages)

Source: ONS data



Early Help

Early Help is a service provided by WSCC designed to assess families with children under 18, the assessments are for the whole family and not for individual households, as it would also include parents not living with children in the same household. The objective of those assessments is to identify needs and offer support at the early stage before issues may escalate.

Between the 1st January 2020 and 31st December 2023 West Sussex received a total of 8,894 family assessments (initial assessments could have been done years before 2020) of those, 1,285 family assessments were affected by substance misuse (drug or alcohol) by parents, children or both.

The table below show the number of families receiving support from Early Help with substance misuse mentioned by adults or children, for Worthing and West Sussex by year (some families may have been receiving support for more than one year, so we have counted them every year they received support).

Table 11: Families receiving Early Help support by year

		Adult substance misuse mentioned			ance misuse ioned	Adult Al substanc ment	e misuse	All Early Help assessments
2020	Worthing	78	12.04%	38	5.86%	8	1.23%	648
2020	West Sussex	402	10.73%	180	4.81%	27	0.72%	3,743
2021	Worthing	84	15%	31	5.54%	5	0.89%	560
2021	West Sussex	360	11.41%	151	4.79%	26	0.82%	3,155
2022	Worthing	73	13.11%	34	6.1%	4	0.72%	557
2022	West Sussex	331	11.49%	159	5.52%	27	0.94%	2,882
2023	Worthing	66	12.82%	29	5.63%	5	0.97%	515
2023	West Sussex	321	11.64%	162	5.87%	20	0.73%	2,758

Source: Early Help

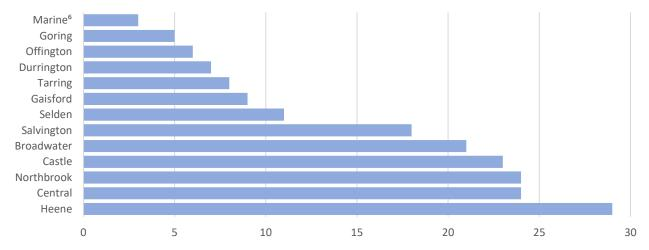
Overall, in Worthing both adult and children with substance misuse mentioned as part of an assessment has been decreasing over the period in terms of incidence, however, the percentage of adults has increased due to a reduction in the number of assessments completed.

By ward, Heene, Central and Northbrook had the highest number of support plans which mentioned adult substance misuse.

The wards with the highest number of support plans which mention child substance misuse are Broadwater, Castle and Northbrook.

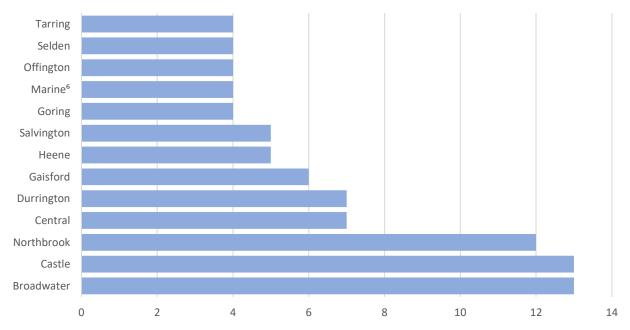


Figure 26: Families receiving Early Help support with Adult substance misuse⁶



Source: Early Help

Table 27: Families receiving Early Help support with Children substance misuse⁶



Source: Early Help

With a new framework introduced in Oct 2022, Early Help assessments can also identify other needs facing families with adults or children affected by substance misuse, such as mental health needs (adult and children), homelessness (adults and young persons), adults in the family that are workless, young person NEET (not in education, employment or training). Unfortunately, for some of the needs (adult mental health and young person excluded or at risk of exclusion from the family home) could not be extracted from the old system for the period of interest.

⁶ In this section, due to how the information is recorded, we could not differentiate between Marine – Worthing and Marine - Adur



We looked at how many early help assessments with children with substance misuse also identify a mental health problem. And as we can see in the figure below, most of the assessments identifying child substance misuse, also identify children with mental health problems.

14 12 Children 10 substance 8 misuse Mental Health 6 problems 4 **NEET** 2 0 Offington Goring Heene

Figure 28: Early Help assessments with children substance misuse and mental health problems and NEET

Source: Early Help

From the early help assessments:

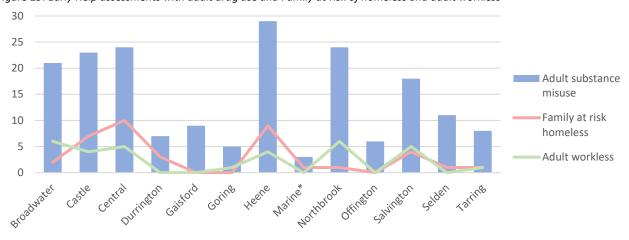
- 87.5% of children with substance misuse problem also suffer from mental health problems, dropping to 72% when children don't have substance misuse identified.
- 16% of children with substance misuse identified are also NEET,
- while just 5.4% of children who don't have substance misuse identified are also NEET.

In the figure below, worklessness was similar in households where substance misuse by adults was identified compared with households where no adult substance misuse was noted. 17% of households where adult substance misuse was noted were workless families, compared to 16.5% of households where adult substance misuse was not identified.

There was a greater difference observed in relation to the risk of homelessness. A higher percentage of families were at risk of homelessness with adult substance misuse (20.7%) compared with 10.4% of families where no adult substance misuse was recorded.



Figure 29: Early Help assessments with adult drug use and Family at risk of homeless and adult workless



Source: Early Help

Regarding adults' mental health needs, if we consider only the new assessments from 2023, 87.5% of assessments with adult substance mentioned also identified adult mental health needs, in the case of adults with no mention of substance misuse, mental health needs drop to 63%.

Children's Social Care

As part of our research, we requested data from Children's Social Care to obtain information for the period between January 2020 to December 2023 to know how many children were affected by parents using drugs and also, how many children were identified with drug use and their age. Each assessment is for one child, (e.g., if in a family there are three children affected by parents' drug use, it would be three assessments, one for each child). Due to a change in the data recording system, we have focused on data for 2022 and 2023.

For the period analysed, Worthing has a total of 163 cases of children affected by parents with drug use and 51 cases where child drug used is mentioned. In total, there were 205 children's assessments with parents and/or child drug use mentioned, 9 of those, with both parent and child with drug use. In 2023 number of assessments affected by parent with drug use have reduce from 6.2% in 2022 to 5.8% in 2023, while the number of assessments where child drug use is mentioned has increased from 1.6% in 2022 to 2.2% in 2023.

Table 12: Drug use mentioned on CSC assessments.

		Parent d menti	•		rug use ioned	All CSC assessments	
2022	Worthing	90	6.2%	23	1.6%	1,452	
	West Sussex	600	6.0%	176	1.7%	10,067	
2023	Worthing	73	5.8%	28	2.2%	1,258	
	West Sussex	613	6.6%	222	2.4%	9,254	

Source: Children social care performance data



Table 13: Drug use mentioned on CSC assessments.

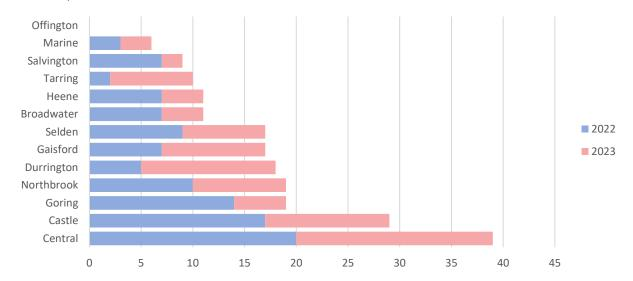
		Parent AND/OR Chi mentione	Parent AND use me	All CSC assessments		
2022	Worthing	108	7.4%	5	0.3%	1,452
	West Sussex	743	7.4%	33	0.3%	10,067
2023	Worthing	97	7.71%	4	0.32%	1,258
	West Sussex	785	8.48%	50	0.54%	9,254

Source: Children social care performance data

7.6% of 2,710 assessments in Worthing were identified with drug use, either by the parent, child or both, similar to 7.9% of 19,321 assessments for West Sussex.

By wards, if we analyse the data by number of assessments with parent and/or child drug use mentioned, Central and Castle are the areas with higher number of incidents.

Figure 30: Number of assessments with parent AND/OR Child drug use mentioned by Wards (some families could have more than one assessment)



Source: Children social care performance data

It is worth mentioning, that Castle despite being one of the areas with higher number of assessments with a parent and/or child drug use, 7.6% of CSC assessments are affected by drug use due to the high number of assessments received.



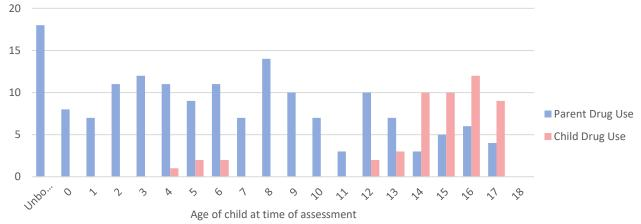
Table 14: Parent AND/OR Child drug use mentioned by Wards

	Count of parent and/or % of all		CSC Total	
Wards	child mentioned	assessments	assessments	
Broadwater	11	4.6%	239	
Castle	29	7.6%	384	
Central	39	12.9%	303	
Durrington	18	12.0%	150	
Gaisford	17	9.3%	183	
Goring	19	13.5%	141	
Heene	11	5.5%	200	
Marine	6	6.1%	99	
Northbrook	19	5.6%	342	
Offington	0	0.0%	81	
Salvington	9	4.4%	206	
Selden	17	8.3%	204	
Tarring	10	5.6%	178	

Source: Children social care performance data

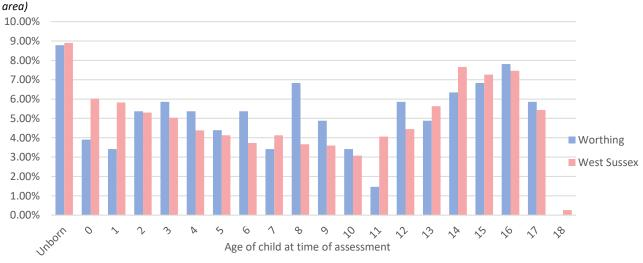
The next figure shows the age of children when parent or child had drug use mentioned in their CSC assessment, we can see how at the age of 14 the CSC assessments start to record an increase of incidents with child drug use.

Figure 31: Age distribution of children in Worthing mentioning parent and/or child drug use (total values)



Source: Children's social care performance data

Figure 32: Age distribution of children in Worthing mentioning parent and/or child drug use compared to West Sussex (% within each



Source: Children's social care performance data



Worthing has very similar age distribution to West Sussex, though varies when children are 0, 1, 8 and 11.

Some children are under the care of the local authority, known as Children We Care For or CWCF, 6% of CWCF in West Sussex for the full year preceding March 2023 had been identified as having a substance misuse issue. Most of these children with substance misuse issues identified do not accept the offer of further support. As we can see in the table below, Worthing had twelve children identified with substance misuse and seven of them did not accept support.

Table 15: Children We Care For (CWCF) for 12 months or more, as of 31st March 2023.

	Adur	Arun	Chichester	Crawley	Horsham	Mid Sussex	Worthing	West Sussex
All CWCF	37	75	32	60	25	33	105	367
Identified with substance misuse	1	5	1	4	0	0	12	23
Intervention received	0	0	0	3	0	0	5	8
Offered but not accepted	1	5	1	1	0	0	7	15
% Children, identified with substance misuse	2.7%	6.7%	3.1%	6.7%	0.0%	0.0%	11.4%	6.3%
% Identified, who received intervention	0%	0%	0%	75%	n/a	n/a	42%	35%
% Identified, offered but not accepted	100%	100%	100%	25%	n/a	n/a	58%	65%

Source: Children's social care performance data

School exclusions and suspensions

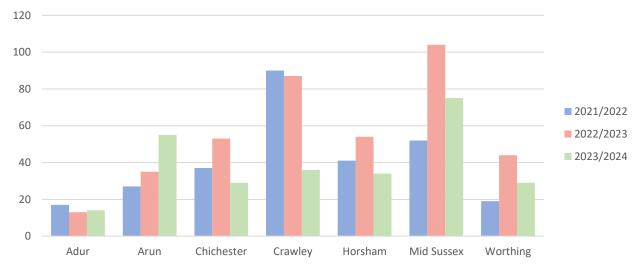
We have analysed drug and alcohol related school exclusions for the last 3 academic years (2021/22, 2022/23 and 2023/24 up to May 2024).

Note: Fixed period exclusions (up to 45 school days in a school year) are referred to as suspensions and when permanent we refer to them as exclusions.

In West Sussex, from 2021/2022 there have been over 1,200 episodes of drug and alcohol related suspensions in schools with a total of over 2,500 school days missed. In 2022/2023 academic year there was an increase of 50% on drug and alcohol related suspensions compared to the previous year. This increase was accounted for by, in the main, by exclusion of boys.



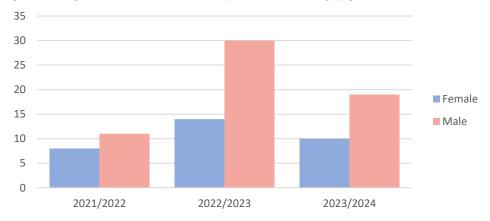
Figure 33: Drug and alcohol related school suspensions in West Sussex



Source: Children's Services Data and Performance

Over the period analysed, Worthing had 92 drug and alcohol related suspensions with a total loss of 327 school days and a total of three exclusions. Males in Worthing represent 65% of the schools' suspensions (same as West Sussex) and all the school exclusions.

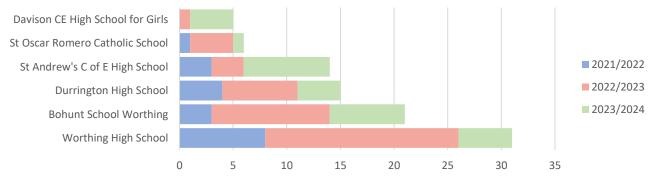
Figure 34: Drug and alcohol related school suspensions in Worthing by gender



Source: Children's Services Data and Performance

Worthing High School and Bohunt School had the highest number of suspensions, especially in 2022/23.

Figure 35: Drug and alcohol related school suspensions in Worthing



Source: Children's Services Data and Performance



If we have a look at the exclusions, Worthing has a total of 3 drug and alcohol related school exclusions, 2 of them were in 2023/24 academic year and is one of the areas with less exclusions.

8 7 **2023/24** 5 **2022/23** 4 3 2021/22 2 1 0 Adur Chichester Horsham Mid Sussex Arun Crawley Worthing

Figure 36: Drug and alcohol related school exclusions in West Sussex

Source: Children's Services Data and Performance

CGL - Referrals from Education for Under 18s

Young people can get referred to CGL services via their education setting. From financial year 2021/2022 to 2023/2024 CGL received 108 education referrals (in relation to drugs and alcohol) for under 18s in West Sussex.

In the figure below, we can see the distribution of the referrals across West Sussex by financial years.

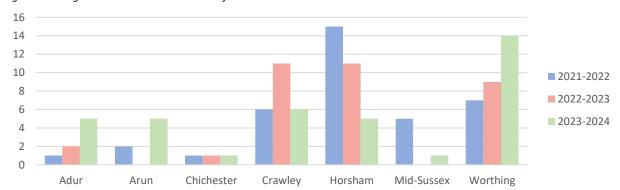


Figure 37: Drug and alcohol CGL education referrals – Under 18's

Source: CGL performance data

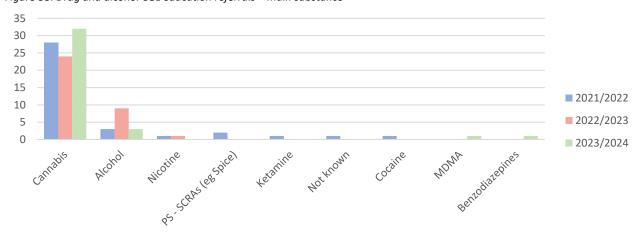
For the period analysed, Worthing has one of the highest rates of education referrals compared to other areas in West Sussex. Year on year, education referrals have been increasing, specially in 2023/2024 and over all period, Worthing represent 28% of CGL educations referrals for West Sussex.

During this period, the substances most mentioned in referrals have been cannabis and alcohol.

Cannabis is the main substance, mentioned in 78% of referrals.



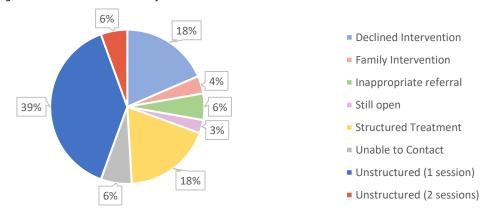
Figure 38: Drug and alcohol CGL education referrals – main substance



Source: CGL performance data

68% of the total referrals had some kind of intervention. 18% of young people referred declined further intervention.

Figure 39: Drug and alcohol CGL education referrals – Interventions



Source: CGL performance data

Exploitation

In July 2023 Multi Agency Child Exploitation (MACE) was introduced, prior that, only children open to CSC were included in the data set. Between July and December 2023, 145 children were triaged at local Multi Agency Child Exploitation (MACE) reviews.

Where the risk type was known:

- at least 64% of these children were Criminally Exploited (CCE),
- 22% were exploited sexually (CSE)
- and 14% were a victim of both criminal and sexual exploitation.

In 32% of cases the risk was unknown.



- Almost 75% of the exploited children were aged 14-16 years.
- Half of the cohort were children in need (CIN), 17% open to Early Help and 16% on a Children Protection Plan (CPP).

61% were boys, with data suggesting a gendered response to exploitation, as girls identified a higher risk of sexual exploitation and boys of criminal exploitation.

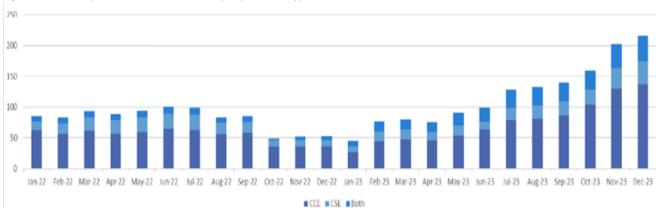


Figure 40: Child exploitation in West Sussex by exploitation type (CCE, CSE or Both)

Source: West Sussex County Council Child Exploitation Team

Youth Justice Therapeutic and Family Interventions

Children and young people identified by the WSCC Youth Justice Service receive focused interventions via the Therapeutic & Family Intervention Team to address underlying issues, to support a movement to a stable lifestyle and preparing young people for adulthood.

Some of the young people supported are also identified as having a substance misuse problem.

Service leads report that roughly 60% of the children and young people that they support have some level of drug or alcohol misuse issues which require interventions, data systems are being developed to capture these issues more consistently.

In West Sussex there were a total of 321 interventions cases closed in 2023/24 from 258 children (some children had more than one intervention). Of these, 40 individuals were recorded as having a substance misuse problem at the start of their intervention and 66 recording substance misuse at some point during their intervention. These were typically aged between 14 and 18 years by intervention end, though some were as young as 12 years. Roughly one third of these were female.

From the 79 interventions in Adur and Worthing, 40% were from individuals with substance misuse recorded, 11% with substance misuse recorded prior to start the intervention and 29% recorded at some point during the intervention24% of interventions in West Sussex with substance misuse recorded are from individuals living in Adur and Worthing.



Table 16: Therapeutic & Family Intervention Team cases closed in 2023/24, by local geography

	Adur &	Arun	Chichester	Crawley	Horsham	Mid	Out Of	Total
	Worthing					Sussex	County	
Substance misuse record	9	11	5	8	1	1	5	40
starting prior to intervention								
Substance misuse record	23	15	2	10	5	5	6	66
starting during intervention								
All interventions	79	78	24	55	21	28	36	321

Source: Children Services Data & Performance Team

Table 17: Therapeutic & Family Intervention Team cases closed in 2023/24, by age and substance need

Age of individual at end of intervention	Substance misuse record starting prior to intervention	Substance misuse record starting during intervention	All individuals supported
10 years	0	0	3
11 years	0	0	1
12 years	1	0	15
13 years	0	2	35
14 years	5	10	43
15 years	8	17	65
16 years	12	16	71
17 years	8	14	60
18 years	6	7	27
19 years	0	0	1
Total	40	66	321

Source: Children Services Data & Performance Team

The majority of interventions lasted between 4-6 months, with 5% lasting up to a year or beyond.

Those young people who recorded substance misuse prior to, or during intervention tended to have longer intervention lengths than those without substance misuse reported, with nearly twice as many receiving their intervention for seven months or longer.

Of the 42 children and young people assessed for the substance misuse intervention programme, six were for alcohol only, and two more for alcohol and class A substances. Twenty-one were for cannabis use, with two more for cannabis and Xanax, and another one for cannabis and 'polydrug use'.

Table 18: Numbers of individuals in programme, by sex and main substance need (2023/24)

Substance need	Female	Male	All individuals
Alcohol only	5	1	6
Cannabis only		21	21
Alcohol and Cannabis	1	9	10
Alcohol and benzodiazepines		1	1
Alcohol, Crack and Heroin		1	1
Cannabis and Xanax		2	2
Cannabis and polydrug use		1	1
All substances	6	36	42

Source: Youth Justice Intensive Interventions teams



Six were females, aged 13 to 17, and thirty-six were males, aged 13 to 18, with a peak around the age of 16. Of the twenty-one individuals who completed their full programme of support, five were entirely 'drug-free', and sixteen reported 'occasional use'. Eleven of the twenty-one were deemed to need further support moving forwards, and ten needed no further support.

12
10
8
6
4
2
0
13
14
15
16
17
18

Figure 41: Numbers of individuals in substance misuse programme, by sex and age (2023/24)

Source: Youth Justice Intensive Interventions teams

Arun district and Worthing borough amounted for half of the children and young people assessed by the programme.

Table 19: Numbers of individuals in programme, by sex and district/borough (2023/24)

								West
	Adur	Arun	Chichester	Crawley	Horsham	Mid Sussex	Worthing	Sussex
Female		1		1	2		2	6
Male	4	10	3	5	3	2	9	36

Source: Youth Justice Intensive Interventions teams

Probation Services

The Probation Service is a statutory criminal justice service that supervises offenders serving community sentences or released into the community from prison. Their responsibilities are also to provide advice to courts on sentencing, deliver community payback and behavioural programmes, and provide information to victims of serious offences. They are responsible for sentence management in both England and Wales, along with Accredited Programmes, Unpaid Work, and Structured Interventions.

In West Sussex there are 3 geographical teams (based in Crawley, Littlehampton and Worthing) and 2 additional teams, 1 for Unpaid Work Standalone Orders (this are Orders where the only active requirement is Unpaid Work) and a team of Trainee Probation Officer (PQIP).

As of the 1st of February 2024, West Sussex probation teams were managing 1,319 Community and Licence Cases.

The table below shows the West Sussex Community and Licence Caseload, and the associated Offender Assessment System (OASys) needs identified.



As of the 1st of February 2024, West Sussex probation teams were managing 1,319 Community and Licence Cases.

Of the needs recorded "relationships" is the highest OASys Need (68%) among the caseload, followed by Lifestyle (61%). Drug needs account for 34% of the cohort, and alcohol 29%.

Table 20: West Sussex – Probation Community/Licence Caseload with OASys Needs (Note people may have multiple needs recorded).

West Sussex Team	Crawley	Littlehampton	Worthing	PQIP	Unpaid Work Standalone	Total Community /Licence Caseload	% of OASys Need
Community/Licence Caseload	555	436	246	74	8	1,319	-
OASys Accommodation is a Need	178	168	93	35	2	476	36.1%
OASys ETE is a Need	166	166	89	26	1	448	34.0%
OASys Finance is a Need	191	158	89	25	-	463	35.1%
OASys Relationships is a Need	345	313	184	56	3	901	68.3%
OASys Lifestyle is a Need	321	271	171	42	1	806	61.1%
OASys Drugs is a Need	179	161	87	24	2	453	34.3%
OASys Alcohol is a Need	162	118	73	24	1	378	28.7%
OASys Emotional Well-Being is a Need	321	266	164	49	3	803	60.9%
OASys Thinking & Behaviour is a Need	318	264	162	49	3	796	60.4%
OASys Attitudes is a Need	282	250	136	43	3	714	54.1%

Source: HM Prison and probation service – West Sussex performance data

The table below shows the Community sentences in West Sussex. Community sentences are alternatives to prison sentences and can carry requirements to engage in treatment or support services.

From January 2021 to January 2024 there were 149 Alcohol treatment Requirements, 118 Drug Rehabilitation Requirements, and 11 Mental Health Treatment Requirements. These have been imposed as alternatives to custodial sentences. Numbers have moderately increased over this time.

A new scheme in 2024 is to separate Mental Health Treatment Requirements into Primary Mental Health and Secondary Mental Health. Primary Mental Health will not require a formal diagnosis and is believed this will increase Treatment requirements for mental health needs in future.

Table 21: West Sussex ATR/DRR/MHTR Sentences.

Sentence Year	Sentenced - Alcohol	Sentenced - Drug	Sentenced – Mental Health	
Sentence real	Treatment Requirement	Rehabilitation Requirement	Treatment Requirement	
2021 Total	48	33	3	
2022 Total	40	35	3	
2023 Total	56	42	4	
2024* January only	5	8	1	
Total	149	118	11	

Source: HM Prison and probation service – West Sussex performance data

The table below shows the Commissioned Rehabilitative Service (CRS) referrals made between June 2021 (when CRS provision started) and 3rd February 2024. The majority of referrals were made by the Crawley team, and the highest number of referrals was for an Accommodation Service, followed by Personal Wellbeing.



Table 22: West Sussex Commissioned Rehabilitative Service (CRS) Referrals (2021-24)

CRS Contract Type	Referral Year	Crawley	Littlehampton	Worthing	PQIP	UPW Standalone	Total CRS Referrals
	Jun-Dec 2021	69	52	35	1	2	159
Accommodation	Jan-Dec 2022	138	101	68	4	2	313
Service	Jan-Dec 2023	189	95	110	29	-	423
	Jan- 3rd Feb 2024	12	9	14	7	-	42
ACC Total		408	257	227	41	4	937
	Jan-Dec 2022	29	25	7	2	-	63
Dependency and Recovery Service	Jan-Dec 2023	147	67	53	10	-	277
Necovery Service	Jan- 3rd Feb 2024	16	8	5	3	-	32
D&R Total		192	100	65	15	-	372
	Jun-Dec 2021	38	29	20	-	2	89
Education, training and Employment	Jan-Dec 2022	75	67	30	4	3	179
and Employment	Jan-Dec 2023	81	41	38	17	-	177
ETE Total		194	137	88	21	5	445
	Jun-Dec 2021	26	31	13	-	-	70
Personal Wellbeing	Jan-Dec 2022	116	60	40	6	1	223
Service	Jan-Dec 2023	157	88	71	12	-	328
	Jan- 3rd Feb 2024	14	4	9	4	-	31
PWB Total		313	183	133	22	1	652
	Jun-Dec 2021	15	7	3	1	1	26
Women Services	Jan-Dec 2022	48	34	21	9	1	113
women services	Jan-Dec 2023	45	23	32	3	-	103
	Jan- 3rd Feb 2024	9	2	3	4	-	18
WOS Total		117	66	59	17	1	260

Source: HM Prison and probation service – West Sussex performance data

CGL – People in structured treatment

In West Sussex people who need treatment for their substance misuse can be referred, or can self-refer to CGL (Change, Grow, Live), the locally commissioned treatment provider.

Records of referral for structured treatment were provided by CGL for financial year 2020/2021 onwards and include different variables age, sex at birth, housing need, mental health need, employment status, drug category (as NDMTS⁷) and discharge time and reason.

In Worthing, from 2020/2021 up to 2023/24 Q3 there were 1,467 people who received treatment from CGL. This includes 329 people who began treatment at some point during 2016/2017 to 2019/2020. Over the period analysed there were a total of 1,683 episodes.

The number of people in treatment is decreasing in recent years and so is the number of new triages. 2023/24 presumably when Q4 is added will similar values to 2022/23.

⁷ Any mention of opiate use would result in the person being categorised as **opiate**.

People who present with non-opiate substances (without opiates or alcohol) will be classified as **non-opiate**.

People who present with a non-opiate substance and problematic alcohol use will be classified as **non-opiate and alcohol**.

People who present with alcohol and no other substances will be categorised as **alcohol**.



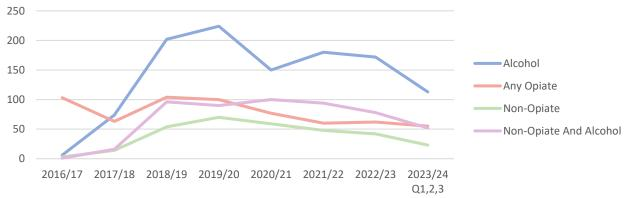
Figure 42: Total individuals in treatment and new triages



Source: CGL performance data

From 2017/2018, getting alcohol treatment is the main reason to engage with CGL. Over the period analysed, alcohol referrals represent 45% of the total referrals. The second substance with more referrals is "non-opiate and alcohol" with 24% of referrals.

Figure 43: Main substance treatment CGL referrals



Source: CGL performance data

For the period analysed, self-referral is the most common referral source, 64% of total referrals, followed by health care provided with 11% and criminal justice 10% of total referrals.

Table 23: Referral source by year

Referral Source	2020/21	2021/22	2022/23	2023/24 Q 1,2,3	Grand Total
Self	241	243	218	167	869
Health Care Provider	46	46	41	19	152
Criminal Justice	28	40	42	26	136
Other treatment provider	10	11	25	15	61
Other	29	15	6	2	52
Relative/peer/ concerned other	12	8	10	4	34
Social Services	7	7	7	7	28
Housing/homelessness service	3	8	2	2	15
Outreach	1	1	1	1	4
Domestic abuse service		1	1		2
Employment/education service			1		1
Grand Total	377	380	354	243	1354

Source: CGL performance data



The number of discharges varies year on year with some year higher rates than others. Successful completion rates has decreased over the period and in 2023/24 (up to Q3) has been 32% and in 2020/21 was 45%.

Table 24: Referral source by year

Discharge reason	2020/21	2021/22	2022/23	2023/24 Q1,2,3	Grand Total
Client Died	6	5	7	2	20
Dropped out - disengaged	199	191	204	135	729
Retained in prison	2	3	9	1	15
Successful completion	189	165	140	80	574
Transferred to another service	8	12	17	13	50
Transferred to prison	11	6	6	18	41
Treatment declined		2	2	4	8
Grand Total	415	384	385	253	1437

Source: CGL performance data

From 2020/21 until 2023/24 (Q3), females represent 34% of the total referrals.

If we have a look at the main substance people are seeking treatment for, females are proportionally more likely to be seeking help for alcohol misuse (57% of females affected by alcohol alone compared with 41% of males).

The second category females and males need treatment for is "non-opiate and alcohol" (21% females and 25% males). The less frequent substance treatment for both gender is "non-opiate".

Table 25: New referrals- Main substance by gender

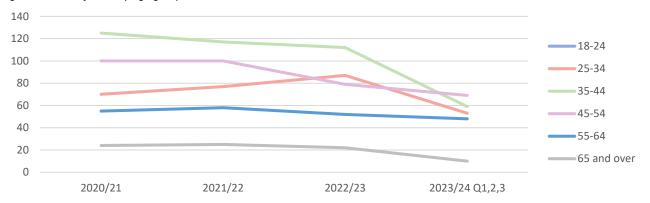
Gender	Alcohol	Any Opiate	Non – Opiate	Non – Opiate and
				Alcohol
Female	243	66	48	98
Male	362	184	123	219
Grand total	605	250	171	317

Source: CGL performance data

By Age, we can see how over the period analysed from 2020/21 to 2022/23 all age groups have kept stable over this period. The age band 25-34, has increased by 13% in 2022/23 compared to 2021/22 and by 24% if compared to 2020/21. The age band 45-54 has reduced the most the number of referrals in 2022/23, by 20% compared to 2021/22.



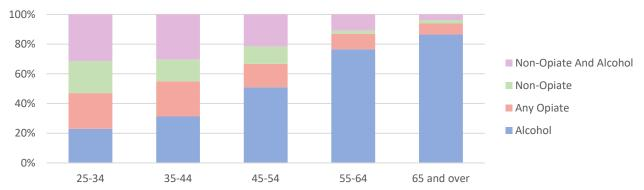
Figure 44: CGL referrals by age group



Source: CGL performance data

If we look by age group at the main substance they need treatment for, we see how individuals seeking alcohol treatment increases with the age and non-opiate and alcohol decreases with age. More people are seeking non-opiate treatment between the ages of 25-34, whereas more people are seeking opiate treatment between the ages of 35 and 44.

Figure 45: CGL referrals – main substance treatment



Source: CGL performance data

Multiple needs

- 23% of new referrals to CGL from 2020/21 to 2023/24 (Q3) have a housing problem, experience homelessness or are living in temporary accommodation. The age band most affected by housing needs is 25-34 years old, 32% would not have settled accommodation.
- 75% of people referred to CGL over the period analysed, were recorded as having mental health issues.
 Of those, 76% were engaging with some support to address their mental health issues, leaving 24% with mental health needs but not treatment, 7% of them would have declined treatment.
- 36% of new referrals over the period analysed were from people unemployed, of those, 67% are not looking for employment.

Naloxone provisions

Naloxone is a medicine that can rapidly reverse the effects of an overdose due to opioids. Its provision in the community is an essential programme to prevent deaths of those vulnerable to substance overdoses. Since 2020/21 the rollout has increased significantly, and naloxone provision has nearly tripled between 2022/23



and 2023/24 (to Dec 2023) partly due to issuing additional kits to high-risk users in light of the contaminated opiate supply.

Table 26: Naloxone kits dispensed in the community (including replacements for used, lost and expired kits. 2023-24 includes the supply of Naloxone and Nyxoid).

Naloxone provision	2019-20	2020-21	2021-22	2022-23	2023-24 Dec	Total
Adur	12	19	19	29	42	121
Arun	80	99	105	118	208	610
Chichester	48	74	69	56	121	368
Crawley	73	99	96	112	179	559
Horsham	42	39	27	35	72	215
Mid Sussex	35	31	35	28	79	208
Worthing	86	113	82	103	172	556
Pharmacies	17	26	25	17	84	169
Naloxone Project	0	46	186	218	881	1,331
West Sussex HARP	0	17	0	0	0	17
Total Issued	393	563	644	716	1,838	4,154

Source: CGL performance data

From 2019-20, service users in Worthing have received 556 Naloxone kits and the distribution in the last couple of years has increase significantly.

Worthing is one of the areas in West Sussex with higher number of Naloxone kits distributed.



Impacts in the community – Key points:

- From April 2021 to December 2023, the multiple disadvantage audit shows that at the beginning, Adur and Worthing had a bigger percentage of returns which noted a substance misuse problem although over the period this percentage has been reducing.
- In Adur and Worthing, the percentage of housing support clients known to treatment services is higher than West Sussex and the percentage of clients with opiate substitution prescription has increased slightly.
- 42% of returns (with substance misuse) identifying exploitation for West Sussex are from Adur and Worthing.
- In Adur and Worthing, 80% of returns from people with housing problems and substance misuse are also affected by mental health issues as shown in the multiple disadvantage audit (similar to West Sussex, 77%), and 18% of them will be in treatment for both conditions and 38% of returns are not getting any treatment for mental health or substance misuse.
- In Worthing there were 1,529 households owed a homelessness duty between 2020/21 to 2022/23. Of these, 1,052 were recorded as having support needs (69%). Drug dependency needs were recorded in 11% of these households over the period, the highest percentage in West Sussex. Drug dependency needs are the fifth most common needs recorded.
- In Worthing 27% of JSA claims are for a duration of 5 years and over. The level of unemployment has been steady for the last few years at 4%.
- The rate of economically inactive population has increased in recent years and in 2020/22 was 20%. However, it is not currently possible to assess numbers of individuals with substance misuse.
- Each year, around 18% of families receiving Early Help support are affected by substance misuse by parents, children or both. Heene Central and Northbrook are the areas more affected by parental substance misuse and Broadwater, Castle and Northbrook by substance misuse of children and young people.
- 87.5% of children receiving Early help support with substance misuse as an identified problem also suffer from mental health problems.
- 16% of children receiving Early Help support with substance misuse identified as a problem were
 not in education, employment or training (NEET), compared with a NEET rate of 5.4% when
 substance misuse is not recorded.
- 20.7% of families where substance misuse was identified as a problem in adults, were at risk of homelessness, compared to 10.4% when substance misuse was not mentioned.
- In 2023, 87.5% of Early help assessments with adult with substance misuse mentioned, also identify an adult with mental health needs, in the case of adults with no substance misuse mentioned, mental health needs drop to 63%.



- 7.6% of CSC assessments in Worthing identified with drug use in the assessment, Central and Castle were the areas with higher number of assessments with drug records.
- 11.4% of CWCF in Worthing have been identified with substance misuse, 58% refused intervention when offered.
- In the last three academic years, Worthing had 92 drug and alcohol related suspensions, and three exclusions. The secondary school with the highest number of suspensions was Worthing High School.
- CGL education referrals (under 18) have been increasing year on year and in 2023/24 was the locality in West Sussex with the highest number of referrals (14). For West Sussex, cannabis has been the main reason for a referral to CGL in 78% of cases.
- Adur and Worthing received 79 interventions from Youth Justice Therapeutic and Family intervention of which 40.5% were from individuals with substance misuse records, 11.4% with substance misuse recorded prior to start the intervention and 29.1% recorded at some point during the intervention. 24.6% of interventions in West Sussex with substance misuse recorded are from individuals living in Adur and Worthing.
- As of the 1st of February 2024, West Sussex probation teams were managing 1,319 Community and Licence Cases. Additional needs relating to drugs account for 34% of the cohort, and 29% for alcohol.
- In West Sussex, from January 2021 to January 2024, 149 Alcohol treatment Requirements, 118
 Drug Rehabilitation Requirements, and 11 Mental Health Treatment Requirements have been imposed as alternatives to custodial sentences, and numbers have moderately increased over this time.
- The number of adults referred to CGL for treatment has decreased in recent years, alcohol is the main referral reason, and "non opiates and alcohol" is the second substance driving referrals. Self-referral is the main method to contact CGL, 64% of all cases are self-referrals.
- Females are, proportionally, more affected by alcohol than males.
- Relatively more people seek non-opiate drug treatment between the ages of 25-34, which
 reduces with age, whereas relatively more people seek opiate treatment between the ages of
 35-44.
- 75% of new referrals made to CGL are for people who has a mental health problem. 23% have a housing problem and 36% for people with an unemployment situation.
- Worthing has received 556 Naloxone kits and the distribution in the last couple of years has increased significantly.



Impacts on health

Accident and Emergency attendances

To understand the impact of drug use on health we requested local hospitals to provide data from 2020 to 2023.

For the four-year period, there were a total of 815 A&E attendances where drug use was recorded from people living in post codes related to Worthing.

2020 was the year with the highest number of attendances and in 2021 attendances were reduced by 25%. Since then, attendance has fluctuated.

By month, the number of attendances varied for each year, but April and December held lower attendances in recent years.

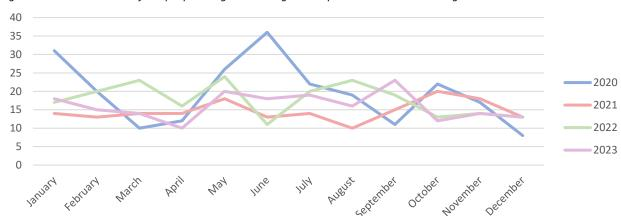


Figure 46: A&E Attendances from people living in Worthing related post code where illicit drug was recorded.

Source: University Hospitals Sussex NHSFT

Every year, there have been more female A&E attendance than male accounting for 60% of A&E drug related attendances.

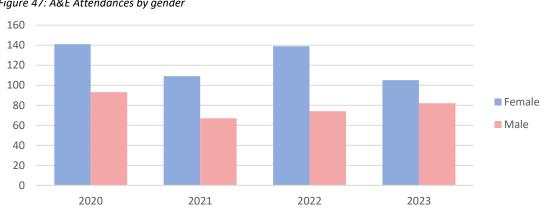


Figure 47: A&E Attendances by gender

Source: University Hospitals Sussex NHSFT



The age brackets with biggest attendance in 2020 were 16-24 and 25-34, but both age bands have been reducing the number of attendances if we compare 2023 with 2020.

In 2023 the age band 16-24 had the highest number of attendance while the age band 25-34 had similar number of attendances to other age bands.

On the other hand, the age bands 55-64 and over 65 have increased the number of attendances in 2023 compared to 2020.

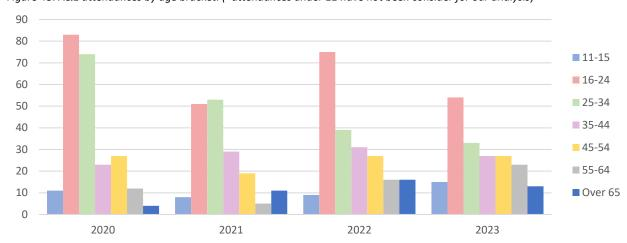


Figure 48: A&E attendances by age bracket. (*attendances under 11 have not been consider for our analysis)

Source: University Hospitals Sussex NHSFT

Females have bigger proportion of A&E attendances in all age brackets, but especially in the age brackets 11-15 (84%) and Over 65 (69%).

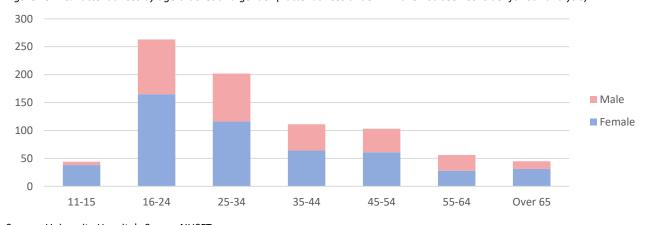


Figure 49: A&E attendances by age bracket and gender (*attendances under 11 have not been consider for our analysis)

Source: University Hospitals Sussex NHSFT

Unfortunately, we could not access the full post code so ward level analysis is not possible.

Over the period analysed, the post code BN11 (which refer to wards: Marine, Heene, Central and Selden) had the highest number of attendances with 40% of A&E attendances.

The second post code with higher rate (25%) is BN13 (wards: Tarring, Durrington, Salvington, Northbrook) and the one with less attendances is BN12 (Ferring, Goring, Castle) with 20% of attendances over the period.



In 2023 BN13 has reduced the number of A&E attendances by 40% compared to 2022 while BN14 has steadily increased the number of attendances since 2021.

Figure 50: A&E attendances by post code and year (*attendances under 9 have not been consider for our analysis)

Source: University Hospitals Sussex NHSFT

The type of drug was recorded as unknown for over 70% of attendances. In total there were 22 substances mentioned in A&E reports; the most known drugs with 55 and 46 attendances were cocaine (9.6%) and cannabis (8%).

Excluding "unknown drug" records, by age, most of A&E attendance with cannabis recorded is for the age bracket 16-24, and most of Cocaine records were on the age bracket 25-34. The age band 25-34 double the cases of Cocaine records compared to Cannabis.

35% of attendances with heroin recorded has been on the age group 35-44 and 25% on the age band 25-34. The substances more mentioned in the age bracket 55-64 has been cannabis and other opiate drug while for the group 35-44 has been cocaine and heroin.

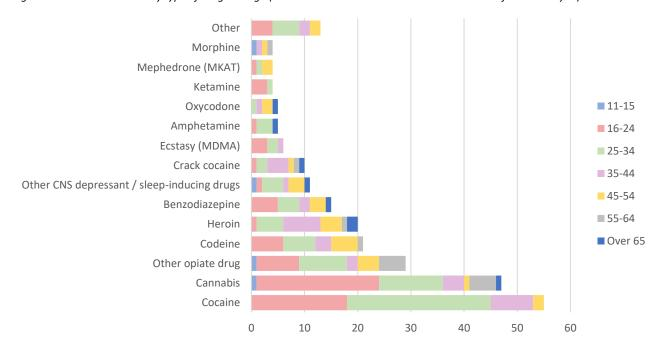


Figure 51: A&E attendances by type of drug and age (*attendances under 11 have not been consider for our analysis)

Source: University Hospitals Sussex NHSFT



The biggest difference on attendances by type of drugs and gender, is that 68% of cannabis and 67% of cocaine attendances are from males. Females have higher proportion on records of other CNS depressant / sleep-inducing drugs (72%), codeine (67%) and other opiate drug (65%).

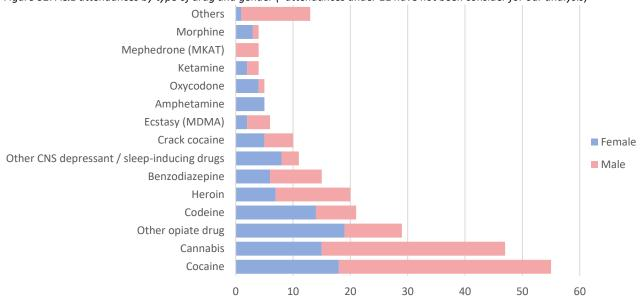


Figure 52: A&E attendances by type of drug and gender (*attendances under 11 have not been consider for our analysis)

Source: University Hospitals Sussex NHSFT

The number of incidences of A&E attendances that end up in hospital admissions has fluctuated over the period. In 2020, 51% of A&E attendances resulted in hospital admission, while in 2023 was just 35%.

In 2020, 51% of females attending A&E would be admitted to hospital, while for males was 45%. In 2023, the gap between gender has been reduced and in 2023 both are around 30%.

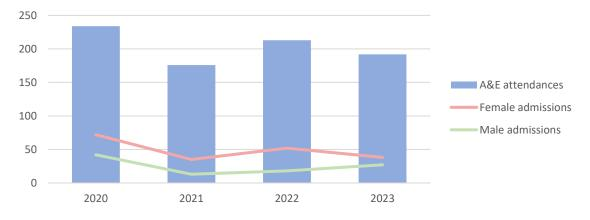


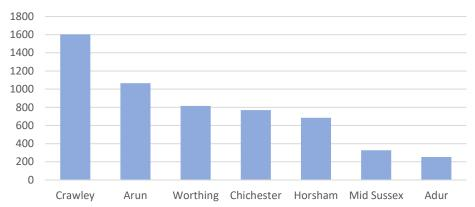
Figure 53: A&E attendances and hospital admissions by gender (*attendances under 11 have not been consider for our analysis)

Source: University Hospitals Sussex NHSFT

If we compare the A&E attendances from Worthing with the rest of West Sussex over the period analysed, Worthing is the third locality in number of attendances but when we look at the rate per 100,000 population, Worthing is the second locality in West Sussex with 731 A&E attendances per 100,000 population.

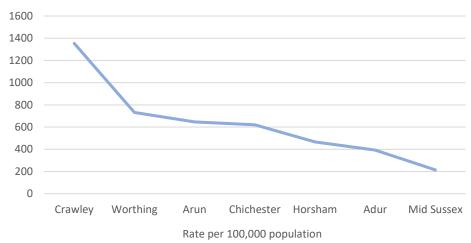


Figure 54: A&E attendances by locality (*attendances under 9 have not been consider for our analysis)



Source: University Hospital Sussex and Surrey and Sussex Healthcare

Figure 55: A&E attendances 2020-2023 rate per 100,000 population (*attendances under 9 have not been consider for our analysis)



Source: University Hospital Sussex and Surrey and Sussex Healthcare

Ambulance attendances

As part of our analysis and to understand the health impacts of drug use we have asked SECAMB (South East Coast Ambulance Service) for the ambulance attendances due to drug use in the area from January 2020 to December 2023.

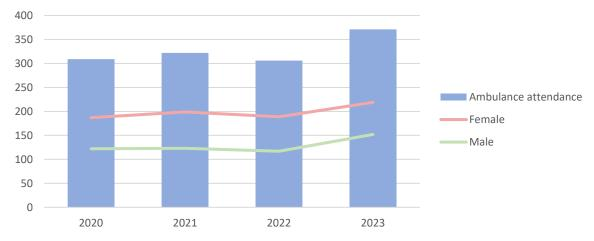
Counts include all substance related incidents, not just illegal substances, since the drug cannot always be reliably determined.

During the period analysed (Jan 2020 to Dec 2023), Worthing had a total of 1,308 ambulance attendances. There were more attendances to females compared with males.

Since 2020 both females and males have increased the number of ambulance attendances, especially in 2023 with an increase over 20% compared to 2020; males increase was 30% while females was 15%.



Figure 56: Ambulance attendances due to drug use 2020-2023 by gender



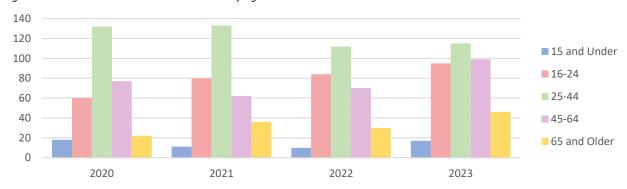
Source: SECAMB

By age, each year the 25-44 age band has the highest number of ambulance attendances (between 31% and 42%).

Each year the gap of ambulance attendances between the age groups 16-24, 25-44 and 45-60 has been reducing and in 2023 the difference among them is between 4% and 6%.

The number of ambulance attendances in the age group 65 has doubled and from representing 7% of attendances in 2020 to 12% in 2023.

Figure 57: Ambulance attendances 2020-2023 by age



Source: SECAMB

Naloxone usage - Ambulance services use Naloxone in opiates drug incidences to rapidly reverse the effects of an opioid overdose. Due to the small count in 2021 and 2023, counts were not shared by SECAMB; In 2020 they used it 15 times (4.8% of ambulance attendances) and 13 times in 2022 (4.2%)



If we compare Worthing with the rest of West Sussex, Worthing has similar number of ambulance attendances to Crawley. When looking at rates per 100,000 population, Worthing is the locality in West Sussex with the highest rate. In Worthing, like the rest of West Sussex, females attendances are higher than males (between 55% - 62%).

1000 900 800 700 600 ■ Female 500 400 Male 300 200 100 0 Mid Sussex Adur Arun Chichester Crawley Horsham Worthing

Figure 58: Ambulance attendances due to drug use 2020-2023 in West Sussex

Source: SECAMB

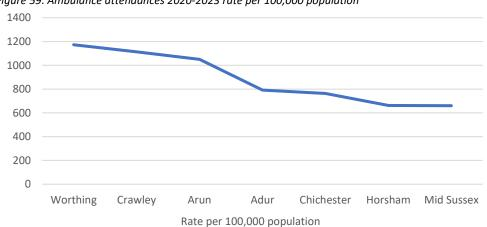


Figure 59: Ambulance attendances 2020-2023 rate per 100,000 population

Source: SECAMB



Deaths related to substance misuse

Each year the Office for Nationals Statistics (ONS) releases information on the number of deaths related to drug misuse by local authority. For the three years 2020 – 2022 there were 10 substance misuse related deaths in Worthing.

Table 27: Substance misuse deaths related – West Sussex 2020-2022

	2020	2021	2022	Grand Total	Rate per 100,000 population
Adur	1	2	1	4	N/a
Arun	3	4	8	15	3.2
Chichester	7	2	2	11	3.2
Crawley	6	1	3	10	2.9
Horsham	3	4	3	10	2.5
Mid Sussex	1	1	8	10	2.3
Worthing	1	4	5	10	3.2
West Sussex	22	18	30	70	2.8
(SOUTH EAST)	354	364	402	1,120	4.1
(ENGLAND)	2,830	2,846	2,906	8,582	5.2

Source: ONS

Given the relatively small number of deaths at a local authority level deaths over a three year period are compared. For the past two periods, West Sussex has had significantly fewer deaths from substance misuse (per 100,000) than the South East and England).

- The overall decrease in West Sussex is attributable to males, with rates of 5.1 deaths per 100,000 residents in 2017-19 falling to 3.5 deaths per 100,000 in 2020-22.
- Rates for females, whilst lower overall, have been slowly rising at 1.8 deaths per 100,000 in 2017-19 to 2.1 deaths per 100,000 in 2020-22.



Impacts on health – Key points:

- Between January 2020 and December 2023, there were 815 A&E attendances where illicit drugs were recorded by people living in Worthing. In recent years, female attendances have been higher than males, 60% of all attendances. The age band with the most attendances were 16-24.
- 40% of local A&E attendances were from people living in the post code BN11 (which refer to the following wards: Marine, Heene, Central and Selden).
- The type of drug was recorded as "unknown/other" for over 70% of attendances. Where recorded, in total, 22 substances were mentioned in A&E reports; the most frequently mentioned drug with 55 and 46 attendances were cocaine (9.6%) and cannabis (8%).
- Most of A&E attendances with cannabis recorded were for the 16-24 age group, and most of cocaine records were on the age bracket 25-34. The age band 25-34 double the cases of Cocaine records compared to Cannabis.
- There are differences between men and women. 68% of cannabis and 67% of cocaine attendances were from males. Females had higher proportion on records of other CNS depressant / sleep-inducing drugs (72%), codeine (67%) and other opiate drug (65%).
- 37% of A&E attendances resulted in Hospital admissions.
- From 2020 to 2023 SECAMB had 1,308 drug related attendances in Worthing. Attendance to females were higher than males. The 25-44 age band had a higher number of ambulance attendances, between 31-42%. In 2023 the number of attendances to people aged 65 years has doubled and from representing 7% of attendances in 2020 to 12% in 2023.
- Ambulance services use Naloxone in opiate drug incidences to reverse and block the effects of an opioid overdose. In 2020 they used it 15 times (4.8% of ambulance attendances) and 13 times in 2022 (4.2%)
- If we compare Worthing with the rest of West Sussex, when looking at rates per 100,000 population, Worthing is the locality in West Sussex with the highest rate, 1,173 ambulance incidents by 100,000 residents.
- From 2020 to 2022 there were 10 substance misuse related deaths in Worthing, when we compare the rates per 100,000 habitants, Arun, Chichester and Worthing have the same rate.



Community Engagement

As part of our report and to understand the issues the community is facing regarding drug use and related harms, four surveys were developed targeting different parts of the community; residents, professionals and volunteers working with people affected by drug use and people in treatment.

Surveys for residents and professionals were available to be completed for 8 weeks during April and May and CGL service users survey was available for 6 weeks in April and May.

All surveys were available through a link provided for each target audience. The residents' survey link was shared in West Sussex County Council social media platforms and Social Media channels used by Worthing Borough Council. The professionals survey link was shared directly with targeted professionals identified by the working group and also in a West Sussex County Council internal newsletter. The CGL Service users survey was shared internally to CGL service users through their email.

We received a total of 49 responses from residents living in Worthing, 77 responses from professionals in West Sussex (40 were working in Worthing) and 46 responses from CGL service users (in West Sussex). All the responses from the surveys were analysed and summarised in the following sections.

Professionals' Survey

40 professionals working in Worthing answered the survey. They were asked what their experience was regarding the level of drug use in the community. They were also asked about the use of specific drugs in their area.

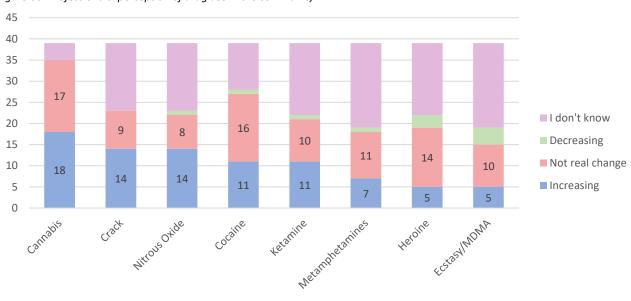


Figure 60: Professionals' perception of drug use in the community

Source: Understanding drug use and harm in West Sussex, Professionals' Survey

For cannabis, crack, nitrous oxide, cocaine and ketamine a majority of professional thought that there was no change in use or use had been increasing.



Funding drug use

Professionals were asked how people funded their drug use beyond any regular employment.

Responses were given and respondents rated their answers as "Yes, common"; "Yes, rare" or "No, unlikely".

- 34 respondents believed that theft was a way to fund drug use with 20 believing it was common.
- The second activity considered common to fund drug use was dealing, with 30 positive responses and 21 professionals thinking this was common.
- Transporting drugs and asking for money were also seen as an option used to fund drug use. Asking for money cited less frequently by professionals working with young people.
- Sex work and gambling were considered by the professionals surveyed as the least common ways to fund drug use.

A few professionals mentioned that these issues are not often explored or discussed in their sessions, and also because some young people will not recognise exploitation or share their circumstances with professionals.

One professional mentioned that most drug users would fund their drug use generally from their benefits, but some people with mental health problems and heroin/crack users would fund drug use through begging and shoplifting. Another professional mentioned 'survival sex' as a way to obtain food or rent. Also, some people will get into debt.

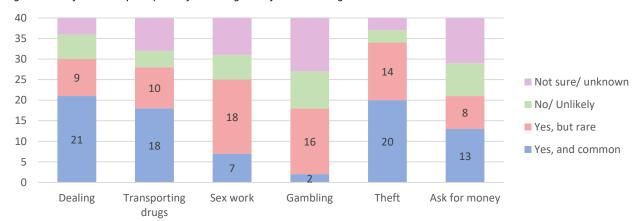


Figure 61: Professionals' perception of how drug users fund their drug use

Source: Understanding drug use and harm in West Sussex, Professionals' Survey

Exposure to violence and safety concerns:

Professionals were asked if people they supported had been exposed to violence due to their involvement with drugs and if they had concerns for their safety.

Many professionals said they had seen how many of their service users engaging with drugs were suffering from violence and even fear for their lives, as well as being threatened by drug dealers due to unpaid drug debts. Many people will not report this to the police, due to fear of consequences from the perpetrators and because the victims often see the perpetrators as their friends. Also, many professionals have seen cuckooed clients due to their vulnerability and some victims were unable to seek help, sometimes the perpetrators use drugs as a way to control the victim.



Some clients do not feel safe at home due to dealers knowing where they live and fears that they will wait for them at home or vandalise their home to the point that some victims will hide or even consider moving out of the area of risk. Professionals said that housing services are over-stretched and moving people to alternative properties is more difficult now than ever before; sometimes people have to be placed in temporary accommodation where there may be further issues with drugs and people said still felt unsafe.

Professionals working with young people mentioned domestic abuse as a source of violence for their clients and said some used drugs as a coping mechanism.

Violence amongst the homeless has been cited by some professionals, a homeless charity worker also mentioned that there is a risk of being exploited by "friends" when a client secures accommodation.

Life and wellbeing in the community:

Professionals were asked how drug use impacted the life or quality of life of their clients

Professionals said that some of their clients with more chaotic drug use, will use all their money on substances and increase debt and neglect every other area of need. They can then become homeless, become involved with the criminal justice system, family relationships will be affected, losing contact with their family and partners and, for some, their children. Job losses and the impact on, mental health made clients more depressed, anxious and more psychotic.

Losing family support and feeling isolated with an increase interaction with other drug users could reinforce this cycle of drug use and decline.

Mental health issues and becoming homeless was mentioned frequently and losing the capacity to find or hold down jobs reducing their motivation for positive activities and being stuck in a loop which they are unable to escape from.

Professional said children are affected in similar ways, from school exclusion, lack qualifications which reduces job opportunities, getting into debt, turning to crime, getting a police criminal record and in some cases with impact on their liberty. Family or home relationships become very difficult with volatile groups of friends which makes engaging with the community and professionals very difficult. Some children will suffer from mental health issues and physical health problems.

Physical health impacts:

Respondents were asked about the physical health impacts of drug use.

Professionals mentioned infections, amputations, loss of mobility, bruises and hard veins as a result of complications from injecting. People self-neglect and may not seek professional help.

Professionals also cited cuts, bruises and broken bones as a result of physical injuries when under the influence of substances.



Lungs, kidney and liver problems due to damage from overdoses were among the most mentioned physical impacts.

Oral health and dental problems/deformities, bad skin and malnutrition with vitamins deficiency, brain injuries and increased epileptic seizures were also mentioned by professionals.

Mental Health impacts:

Anxiety, depression and psychosis were issues mentioned most frequently by professionals.

Other issues mentioned (frequently) were paranoia, sleep problems and stress.

Many professionals pointed out that some patients with mental health problems use drugs as a way of self-medicating to cope with trauma and life stresses, drug use then exacerbates their negative mental health leaving the patient in a continuous vicious cycle, some even have suicidal thoughts.

One professional mentioned that some patients use cannabis as self-medication (despite being advised of the negative impact on their mental health) to help them relax and sleep and said there was a lack of services to provide alternative resources to assist.

Also, mentioned but less frequently: panic attacks, complex post-traumatic stress disorder, personality disorders, lack of motivation, low mood and irritation, becoming aggressive over small issues and reduced capacity of understanding which affects their decision making, suicidal thoughts and self-injury.

Many professionals said that the relationship between mental health and drug use is a blurred line, often hard to determine if the drug use is used as a form of self-medication for undiagnosed or untreated mental health issues or if the mental health issues are a result of the drug use and lifestyle.

Access to hospital services:

The main reason that professionals said their clients go to hospital was due to an overdose (accidental or intentional).

The second reason noted was injuries caused while being under the effect of substances or caused by others (stabbings, assaults, etc) or due to infections due to injection complications.

Other professionals mentioned people would also go to hospital due to a mental health crisis.

Less frequently mentioned were lung and heart problems, loss of limbs.

Vulnerabilities to habitual drug use:

The respondents were asked from their professional experience, what made people more vulnerable to habitual drug use.

Having mental health problems was stated as one of the main reasons by professionals and that sometimes access to mental health services takes time and some people will use drugs as self-medication or as a coping mechanism for their trauma or circumstances (domestic abuse, exploitation).



In general, professional stated that poverty was a contributory factor to people's vulnerabilities to drug use along with lack of housing, lack of employment and feeling that there is no hope of improvement.

Professionals also said that their clients may feel isolated in the community as a result of lack of services or poor engagement with them and also lack of family support with unstable home environments, especially if there is drug use within the family, creating major vulnerabilities.

If children are not attending school reducing lack of positive social contacts and they feel pressure by their social environment or friendship group. Also, some professionals think that the lack of hobbies and interests in young people leads to boredom and drug use.

Professional said that people with disabilities or learning needs are more vulnerable to exploitation and county lines.

How could we reduce people's vulnerabilities to drug use:

Professionals were asked how partnership work could reduce people's vulnerabilities they mentioned before.

Many professionals cited the importance of family/ young people interventions through education with schools and youth groups, some examples of these interventions mentioned:

- Offering support after school for families on low incomes where there are socio-economic vulnerabilities that pre-dispose families to higher risk of drug use.
- Educate children and young people about the implications of being involved with drugs (drug use, exploitation, etc.), introduce life experience chat to school children.
- Work on resilience, especially for young people, empowering them to say no.
- Supporting the school as place to identify children and young people with issues, with professionals, to support those at risk.
- Have more places for young people to hang out that are safe, youth clubs where children can have positive experiences and have the benefit of engagement with caring adults.
- Parental support with groups discussing issues such as drugs, teen life etc, and teach parents how to have conversations with their children when they suspect drug use or experience problems. Focus of family and ensure children have positive attachments and appropriate care within the home.
- More preventative work for vulnerable families around the risks of exploitation and county lines.
- Drug and alcohol workshops

Improving services visibility through communications and engagement:

- Help people to understand who they can talk to, how they can help and ultimately how they can refer themselves into that support.
- Professionals to have the resources and capacity to go to clients, not an expectation that clients come to services to engage and get relevant support.
- Increasing profile across social Media platforms of issues/help/resources. Local events.
- Access to support being within the community, such as in shopping centres/town centres or areas where drug users may be concentrated. Access within the GP environment to reduce stigma.
- Flexible support, offering holistic support with one person designated to contact all services needed.



Increasing mental health support was seen as one of the most important ways to reduce vulnerabilities, and it was outlined in different ways:

- Reducing waiting times, easier access to services, teaching mental health techniques.
- Focusing more time and resources on working with young people that are known to experience neglect and trauma to try and prevent them going into adulthood where they can turn to drug use as a coping mechanism.
- Preventative work looking to the next generations emotional wellbeing and resilience being better able to adapt and cope with life.

Improving housing solutions and employment opportunities:

- Housing first approach.
- Don't give benefits to those who can work, make them work for their money to give them a sense of purpose and improve self esteem
- More affordable supported housing and appropriate housing for care leavers, people with dual diagnosis and for those who have disabilities where they can feel settled and get the support that they need.
- Accommodation in rural locations away from temptations

Increasing services:

- More support around debt help, financial advice
- Safer injecting spaces need to be considered.
- Gym memberships for drug affected (used in a group only) so those motivated can get fit and feel the benefits while recovering.

Joint work between services: improving communication and relationships between services.

More police presence in the streets and reduce county lines, more CCTV cameras.

Barriers that can prevent people from accessing help/support:

Professionals were asked what barriers may prevent people from accessing the support they need.

Professional said that the main barrier to seeking support for a substance misuse problem is not feeling ready for a change or not identifying substance misuse as a problem needed to be resolved.

Also, some said that service users often feel the stigma with negative attitudes from staff and they feel judged and embarrassed. They are concerned with being labelled.



Some professional said that if people are trying to get help and organisations do not have capacity or resources to meet their need, they may believe they have been let down and gaining trust when they try to reach out again with services/professionals is very hard.

Also, people fear the consequences of admitting drug use, from children thinking they may lose their place at school, to parents thinking they may lose their children to social care. They fear the police and legal consequences. Sometimes this fear comes from the pressure from drug dealers or their exploited situation.

Some professional said that some barriers come from services and the way they work, with some professionals mentioning the long waiting list to access services, complicated referral processes, chaotic lifestyles not fitting into the rigid expectations of services where they have to make appointments instead of drop ins. Also, travel expenses to make the appointments was seen as a barrier to seek and maintain support.

Some professionals said when people are working with a lot of professionals, they do not want to have to repeat their personal story to new people all the time and this becomes a barrier. When staff turnover is high, service users may meet a support worker they open up to and when that support worker leaves, they would have to start again have to start again. Some people will not know what support is available for them and not know how to access the service or who to ask.



Professionals Survey – Key points

- For cannabis, crack, nitrous oxide, cocaine and ketamine a majority of professional thought that there was no change in use or use had been increasing.
- In relation to how drug use was funded, professionals said that theft was the most common way to fund drug use followed by dealing. Asking for money and transporting drugs are also seen as an option used to fund drug use, asking for money was cited less frequently by professionals working with young people. Some professionals pointed out that young people would not recognise the exploitation and would not share their circumstances with professionals.
- Many professionals said that many of their service users suffered from violence and are even fear
 for their lives. One of the main reasons given was being threatened by drug dealers due to unpaid
 drug debts. Many victims will not report to the police due to fear of consequences from the
 perpetrators.
- Sometimes the exposure to violence in young people comes from domestic abuse, with some using drugs as a coping mechanism.
- Some professional said some homeless people could be exploited by "friends" when they get secure accommodation.
- Professionals said that clients with the most chaotic drug use, use all their money on drugs and increase their debt risking their family, their house and their jobs, some lose family relationships and children with impacts on their mental health.
- Professional said that losing family support and feeling isolated with an increase interaction with other drug users would reinforce this vicious cycle of drug and destruction.
- Children were cited as being excluded from school, lacking qualifications, reducing their job
 opportunities, getting into debt, turning to crime and ultimately getting a police criminal record.
 Family or home relationships become very difficult with volatile groups of friends, which makes
 engaging with community and professionals very difficult.
- Regarding physical health impacts of drug use, professionals have referred to infections, amputations, loss of mobility, bruises and hard veins as a result of complications from injecting and that people self-neglect and do not seek professional help when needed.
- Anxiety, depression and psychosis are the most mental health issues mentioned by professionals. Other issues also mentioned frequently are paranoia, sleep problems and stress.
- Many professionals have pointed out that some patients with mental health problems use drugs as a way to self-medicate to cope with their trauma and life stresses.



- Professional said the main reason for hospital admission by service users was due to an overdose (accidental or intentional), followed by injuries caused while been under the effect of substances or caused by others (stabbings, assaults, etc) or due to infections. Some people will have a mental health crisis.
- Professionals said that people are more vulnerable to drug use if they have a mental health problem, and said drugs are used for self-medication purposes. Also, that drugs are used as a coping mechanism for their traumas or circumstances (domestic abuse, exploitation).
- Another factor that increases vulnerability to drug use is poverty, lack of housing and employment, people feel trapped with no hope of improvement. And so is a lack of positive social interactions for both adult and children.
- People with disabilities or learning needs are cited as being more vulnerable to exploitation and county lines.
- To reduce some of the vulnerabilities mentioned, professionals proposed more interventions for family/young people through education and youth groups: offering support, education, working on resilience and in social positive interactions with the community. Increasing service visibility through communication and engagement reducing stigma and judgement.
- It was also considered very important to increase mental health support services to reduce waiting
 times and focus on young people's traumas, enabling them to go into adulthood with coping
 mechanisms resulting in more resilience individuals. Improving housing solutions and creating
 employment opportunities.
- Joint work between services: improve communication and relationship between services.
- The main barriers that prevent people from accessing support is not feeling ready for a change or
 not identifying their substance misuse as a problem they need to resolve. Also fear, the fear of
 being judged by professionals, fear of losing their children if they admit to drug use, the fear of
 getting the police involved and having legal consequences, the fear of drug dealers that are
 exploiting them.
- Other barriers coming from services setting were mentioned: long waiting list to access services and the complicated referral processes, chaotic lifestyles not fitting into the rigid expectations of services where they must make appointments instead of drop ins. Also, the travel expenses to make to the appointments was seen as a barrier to seek and maintain support. When the staff rotation is very high within service providers, service users feel they must repeat and start over again which can be discouraging. Some people will not know what support is available for them, not knowing how to access the service or who to ask.



Residents' Survey

This survey was designed to understand the issues that are affecting the community regarding drug use and had two sections: all residents, and residents who have children between 11 and 25 years old. The survey was divided into two sections:

- the first section the aim was to understand the residents' perception of drug use in the community and what issues from drug use causes concern in the community, at the same time if people in the community know where to access help and the role of social media regarding drug use/distribution.
- The second section was designed to understand if parents are aware of their children using drugs and how they communicate the risk of drug use to their children and if they are aware of what their children access online.

49 people living in Worthing responded the survey.

The majority of respondents were females (65%) and by age most people (53%) were between 45 and 64 years old.

Most people were homeowners and either employed/self-employed (57%) or retired (22%).

The majority of respondents were living in the post code BN11 (26 respondents), followed by BN13 (10 respondents), in BN14 lived 8 respondents and 5 were from BN12.

Drug use in the community

75% of respondents considered that drug use is increasing in the community and the reasons that make them believe drug use is increasing is due to "I see more people dealing and buying drugs" (51%) followed by "there is more drug litter" (43%).

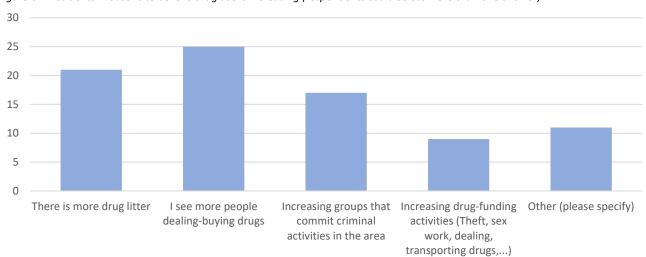


Figure 62: Residents - reasons to believe drug use is increasing (respondents could select more than one answer)

Due to the limitations of extracting the information from the survey, the category "Other (please specify)" couldn't be analysed by district/borough, the information has been analysed for West Sussex.

Across all West Sussex, people complained of "cannabis smell" especially in town centres and "seeing more people doing drugs", people's perception is that drug users do not hide anymore and are happy to do it in front of others.

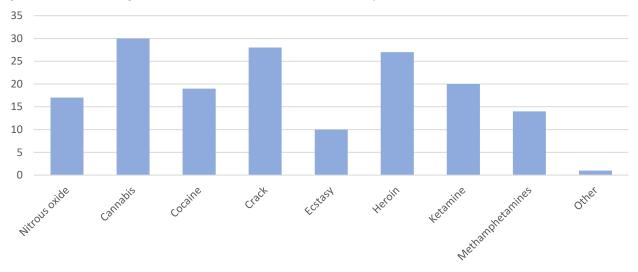


Regarding what drug use concerned them the most in the local community, cannabis was the drug with more mentions, followed by crack and heroin.

The drugs that caused the least concern to residents was ecstasy.

There are no major differences if we analyse the information by age.

Figure 63: Residents – drugs that causes more concern in the local community



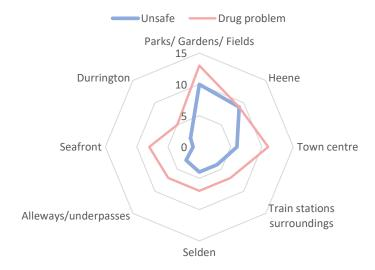
Source: Understanding drug use and harm in West Sussex, Residents' Survey

We asked residents what areas have higher drug use in the community and in general parks, gardens and fields were mentioned as having drug activities, followed by Worthing town centre and the seafront.

Regarding were they feel unsafe, the same areas were identified by the residents with the particularity that in the seafront, despite been seen as an area with drug use problem, people don't feel unsafe.

8 people mentioned they feel unsafe everywhere at night.

Figure 64: Residents - perception of areas more affected by drug use and unsafe feeling



Source: Understanding drug use and harm in West Sussex, Residents' Survey



Drugs harms

We asked residents what harm they thought occasional/recreational drug use caused the community and/or at an individual level.

Most people (78%) said that it causes harm to both the individual and at a community level.

18% have mentioned that recreational drug use doesn't cause any harm at community or individual level.

At an individual level, the residents identified health risks and mental health risk mainly. The community harms identified more often were ASB and crime.

Table 28: Residents – harms of recreational drug use

Harms on the individual	Mentions
Health risks	13
Mental Health	12
Addiction	4
Family	2

Harms on the community	Mentions	
Crime		17
ASB		17
Exploitation		5
Normalised		5
Smell		5
Economy		4
Drug litter		4
Social resources		2
Homelessness		1
Poverty		1

Source: Understanding drug use and harm in West Sussex, Residents' Survey

Where to get support

Residents were asked if they knew where to get help in case of addiction or if they were pressured to commit crime to understand if they are aware of services available in the community.

58% of residents responded that they knew were to get help for addiction and 60% if pressured to commit crime.

In the case of where to get help for addiction, people over 65 were less likely to know where to ask for help (4 out of 11).

In the case of residents who were parents of children between 11 and 25 years old, 67% of parents would know where to get help for addiction but just 53% would know where to get support if pressured to commit crime.

Personal drug use

One resident has responded that has taken drugs recently.

She is a female between 25 and 44 years old who takes drugs rarely, she buys drugs using social media apps or from friends and she is concerned for her safety, she knows where to get support for addiction but doesn't know where to ger support if pressured to commit crime.



Parents

15 respondents had children between 11 and 25 years old and 73% (11 parents) are concerned about drug use in the local community.

Most parents said they have talked to their children about the risks of addiction or the health risk caused by drug use.

67% of parents (10) have talked to their children about risk of being pressured to commit crime and 47% have talked about financial debt due to drug use.

14 12 10 8 6 4 2 \cap Yes, about risk of Yes, about the Yes, about risk of Yes, about financial No, I haven't Other (please addiction health risks being pressure to be debt specify) involved in crime.

Figure 65: Residents – Parents: talking about drug risks to their children

Source: Understanding drug use and harm in West Sussex, Residents' Survey

53% of parents were aware that drugs are being sold using social media channels, of those who were aware, 37% would know what their children access online on a regular basis and 50% sometimes.

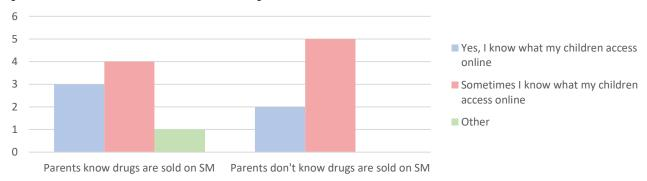


Figure 66: Residents – Parents Social media knowledge

Source: Understanding drug use and harm in West Sussex, Residents' Survey

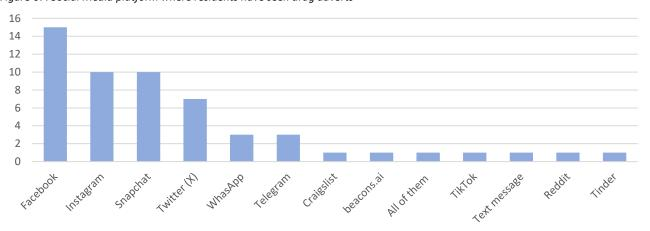
Seven parents (47%) knew that their children have been offered drugs and three of them were certain that their children have taken drugs. One does sometimes and two do it in rare occasions. Just one parent have asked for help from professionals due the child drug use.

Social Media

In West Sussex there have been 50 respondents (7 in Worthing) who have seen drug advertisements on social media. Facebook is the platform where more people have seen drug adverts.



Figure 67: Social Media platform where residents have seen drug adverts



Source: Understanding drug use and harm in West Sussex, Residents' Survey



Residents Survey – Key points

- 75% of respondents considered that drug use is increasing in the community and the reasons for this is due to "I see more people dealing and buying drugs" (51%) followed by "there is more drug litter" (43%). People's perception is that drug users do not hide anymore and are happy to do it in front of others.
- Regarding what drug use concerned them the most, cannabis was the drug with more mentions, followed by crack and heroin. The drug that causes the least concern to residents was ecstasy.
- When residents answer about the areas with higher drug use, parks, gardens and fields were mentioned as having drug activities, followed by Worthing town centre and the seafront.
- Regarding were they feel unsafe, the same areas were identified by the residents with the particularity that in the seafront, despite been seen as an area with drug use problem, people don't feel unsafe.
- 78% of respondents said that recreational drug use causes harm to both the community and on an individual level. As individual harms, residents identified health risks and mental health risk mainly. The community harms identified more often were ASB and crime. 18% have mentioned that recreational drug use doesn't cause any harm at community or individual level.
- 58% of residents knew where to get help for addiction and 60% if pressured to commit crime.
- 73% of parents are concerned about drug use in the local community. Most parents have talked
 to their children about the risks of addiction or the health risk caused by drug use. 67% of parents
 have talked to their children about risk of being pressure to commit crime and 47% have talked
 about financial debt due to drug use.
- 47% of parents did not know drugs are being sold using social media channels, of those who
 were aware, 37% would know what their children access online in regular basis and 50%
 sometimes.
- 50 respondents in West Sussex (7 in Worthing) have seen drug advertisements on social media.



CGL – Service Users' Survey

This survey was designed for people with drug use engaged with CGL (Alcohol and Drug treatment provider) to understand the vulnerabilities that lead to drug use, what the barriers to seek for help and support are, and if people are aware of this support when they need it. We also wanted to understand what is important in the recovery journey.

In total, 46 responses were submitted in West Sussex, more responses from men than women and by age, largest number of responses from people aged 45 to 64 years.

over 50% of respondents said they were unemployed and not seeking employment and 11% were unemployed and seeking employment. 6% of respondents were working, or in education or training.

37% of respondents are living in social housing accommodation; 13% are living in private renting and 6% are homeowners, 6% are homeless or living in emergency accommodation.

First time drug use

To understand the first experiences with drugs, we asked respondents how old they were when they tried drugs for first time, the circumstances and which drugs they used.

Most people (76%) tried drugs for first time when they were under 25 years old, 43% of people when they were under 16 and 33% between 16 and 24 years old, males seem to try drugs younger than females.

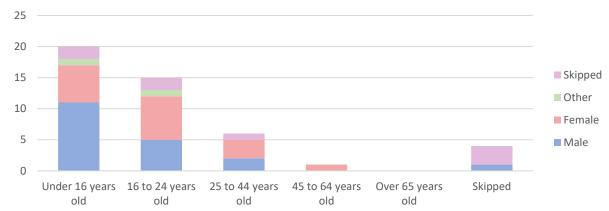


Figure 68: People's age when they try drug for first time

Source: Understanding drug use and harm in West Sussex, CGL Service Users' Survey

Regarding the circumstances around the first time they tried drugs, 26% of respondents answered it was due to curiosity, especially people who tried drugs when they were under 16 years old.

The second reason given (21%) was "My friends/family were doing it, I feel I have to".

The only respondent who said they had tried drugs for first time at the age of over 45 did it as an alternative for prescribed medicines. This respondent said heroin was the first drug they had tried.

Among the answers given in the "Other" category are: leading by friends, trauma and depression, to lose weight, fun at school and prescribed.



74% of people mentioned that cannabis was one of the first drugs used.

Nitrous oxide was mentioned by people who tried drugs when they were under 16.

46% of respondents considered that when they tried drugs for first time they were healthy and 28% mentioned they had some kind of mental health problem, including anxiety and depression (two of those due to body weight concern).

Regular drug use

We asked respondents when they started to use drugs regularly and their circumstances.

Most people (54%) started to use drugs regularly between 16 and 24 years, among the main factors given were "to escape from reality" (48%), due to some mental health issue like anxiety, depression or feeling low emotionally (32%) or thinking they were able to control it (32%).

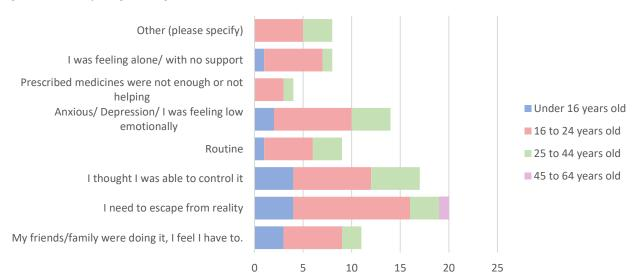


Figure 69: Factors for regular drug use

Source: Understanding drug use and harm in West Sussex, CGL Service Users' Survey

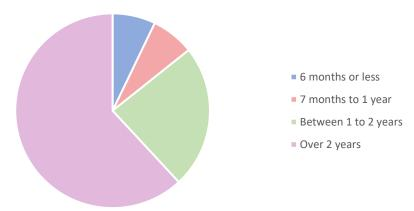
22% of people started to have regular drug use between 25 and 44 years old and the main reasons given were thinking they were able to control it (50%) or due to anxiety, depression or feeling low emotionally (40%).

Cannabis and heroin were the drugs most frequently cited by respondents, 32 people consumed cannabis regularly and 27 of those did it twice or more a week the second drug most consumed was heroin consumed regularly by 22 people, 15 of those did it twice or more a week.

We also asked respondents when they decided they needed help. 62% of people said they were living with regular drug use for over 2 years before they decided they needed help or support for their drug use.



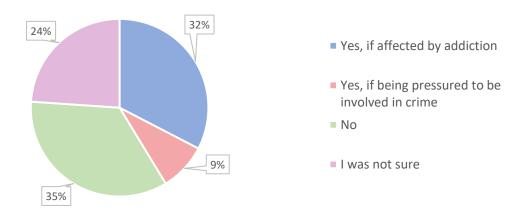
Figure 70: When people decided they needed help/support



Source: Understanding drug use and harm in West Sussex, CGL Service Users' Survey

Unfortunately, deciding they needed help didn't mean they knew where to get help, just 33% of respondents said they knew where to get help for addiction and 9% where to get help when being pressured to be involved in crime.

Figure 71: People knowledge where to get support



Source: Understanding drug use and harm in West Sussex, CGL Service Users' Survey

Impacts of drug use

To understand the vulnerabilities of people with regular drug use, we asked respondents how drug use has impacted their life.

Drug use affects people in multiple ways, most people said that drug use has affected their mental and physical health (67-72% of respondents), negatively impacted social and family life (54-65%), loss of employment and accommodation (37-54%), negatively impacted economically (50%) and even involvement with criminal justice (43%).

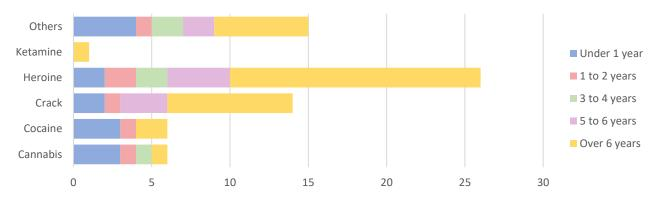
We also asked respondents if they have been asked to deal/transport drugs to fund their drug use, 20 people (37%) said they have been asked to transport drugs (17% didn't answer the question). Of those who have been asked to transport drugs, 17 (85%) have agreed to do it. Of those who agreed to transport drugs, 10 (59%) were concerned for their safety due to their involvement with drugs.



Treatment

Most of the respondents (56%) said they were getting treatment for at least Heroin, the second substance cited was Crack with 33% of respondents getting treatment. For both substances, most respondents have been in treatment for over 6 years.

Figure 72: Length in treatment by substances

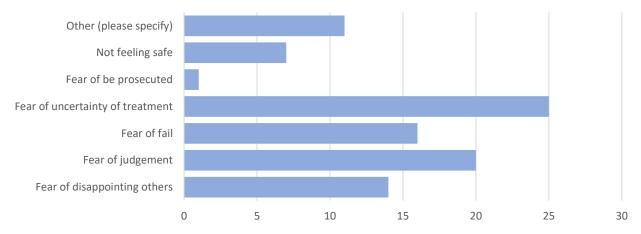


Source: Understanding drug use and harm in West Sussex, CGL Service Users' Survey

We have asked respondents what reasons make them seek support to control their drug use.

Most people said "to control my life again" (83%). Other reasons were "to improve my mental health" (61%) and to improve physical health (50%).

Figure 73: Fear to start treatment



Source: Understanding drug use and harm in West Sussex, CGL Service Users' Survey

Many people said they have experienced fear to start treatment especially people getting heroin and crack treatment. The main reason mentioned by respondents were fear of uncertainty of treatment and fear of judgements by others followed by fear to fail and fear of disappointing others.

Among the reasons to seek help, the main reason from all the different drugs users have been "to control my life again" (83%) followed by "to improve my mental health" (61%) and "to improve my physical health" (50%). Family and friends persuasion is as important as "to control my life again" when people are getting cocaine treatment.

74% of people in treatment said they have been able to stop or reduce their substance misuse.



7 respondents (15%) have not been able to reduce or stop their drug use and 3 of them have been in treatment for over 6 years.

The important factors people mentioned that helped them improve were- access to treatment and having mental health support. The third most important factor mentioned depended on age, physical help support being more important for respondents between 45 and 64 years old, while secure accommodation for respondents aged between 25 and 44 years.



CGL Service Users' Survey – Key points

- 43% of people said they tried drugs for first time when they were under 16 and 33% between 16 and 24 years old. Males said they started at a younger age than females. 26% tried drugs due to curiosity, especially when they were under 16 years old, the second reason was "My friends/family were doing it, I feel I have to". The only respondent who tried drugs for the first time at the age of over 45 said they did so as an alternative to prescribed medicines.
- 74% of people mentioned that cannabis was one of the first drugs used. Nitrous oxide was only mentioned by people who tried drugs when they were under 16. The respondent who tried drugs for first time at the age between 45 and 64 years old used heroin.
- 28% said they had a mental health problem, including anxiety and depression.
- Most people (54%) started regular drug use between 16 and 24 years, among the main factors given were "to escape from reality" (48%), due to some mental health issue like anxiety, depression or feeling low emotionally (32%) or thinking they were able to control it (32%).
- 22% of people said they became regular drug users between 25 and 44 years old. Main reasons given were thinking they were able to control it (50%) or due to anxiety, depression or feeling low emotionally (40%).
- Cannabis and heroin were the drugs consumed the most regularly. 62% of people were living with regular drug use for over 2 years before they decided they needed help or support, but just 33% of respondents knew where to get help for addiction.
- 37% have been asked to transport drugs, of those, 85% accepted to do so. Of those who agreed to transport drugs, 59% said they were concerned for their safety due to their involvement with drugs but just 10% knew where to get help if they felt they had been pressured to commit crime.
- Among the reasons to seek support, most people have answered "to control my life again" (83%). Other reasons were "to improve my mental health" (61%) and to improve physical health (50%).
- Many people said they were fearful to start treatment; fear of uncertainty of treatment and fear
 of judgements by others followed by fear to fail and fear of disappointing others.
- 74% of people in treatment said they were able to stop or reduce their substance misuse. The
 important factors people mentioned that helped them were access to treatment and having mental
 health support. The third most important factor depended on age, physical help support is more
 important for respondents between 45 and 64 years old while secure accommodation for
 respondents aged between 25 and 44 years old.



'Serious Violence in West Sussex' School Survey

As part of our engagement exercise, we wanted to survey children and young children, to know what they have already experienced and their thoughts about drug use. An existing survey was already planned as part of work for the West Sussex Violence Reduction Partnership.

The "Serious Violence in West Sussex" survey was designed by Crest Advisory and West Sussex County Council. Fortunately, due to the theme of the survey and the drug market being a crime driver and the drug links to violence and exploitation, it was possible to add some questions regarding child drug use.

The survey was disseminated to children and young people via schools. In total, the survey was completed by 5,242 young people and after excluding some responses for quality purposes 5,091 responses were analysed.

Adur, Crawley, Horsham, Mid Sussex and Worthing had good engagement, Arun and Chichester had a limited number of responses.

In this report, we have included some results from the survey relevant to our analysis. These results are for West Sussex overall. As with all voluntary surveys there is selection bias, responses reflect the views and experiences of those who responded.

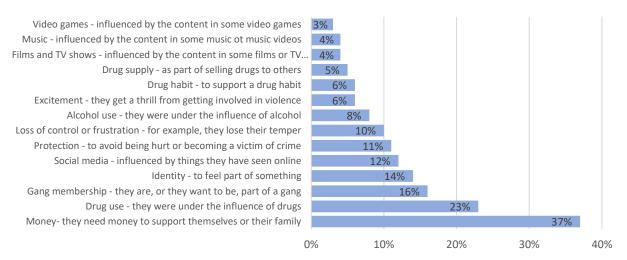
Within the survey, respondents also listed specific locations for each district and borough in West Sussex that they felt were unsafe with concerns raised about areas that were seen as secluded or frequented by dangerous individuals or groups. This included local alleyways, town centres and parks. From the open-text responses it's clear that there is an awareness among young people about violent incidents that have taken place in their area, and concerns about the presence of gangs and drugs.

Drugs and violence

Most respondents said they thought violent crime had increased over the last year. Children between 14 and 18 years old were more likely to think that violent crime was increasing in their local area than younger pupils.

To be under the influence of drugs, supporting drug habit or selling drugs were mentioned by 34% of young people as the main reasons why some young people commit crime.

Figure 74: Main factor why some young people commit acts of violence



Source: Serious Violence in West Sussex Survey



Also, young people were 7 times more likely to have joined a gang when they had been the victim of a crime and 11 times more likely to have carried a weapon.

Drug use

The majority of young people said they had not taken illegal substances in the last twelve months.

Illegal drugs were used by 2% (100 children) in the last year, of those, 2 in 5 (40 children) would have used drugs at least once a month and 1 in 5 (20 children) have done it every day or almost every day.

Most children, who said they used drugs, said they had started using drugs between the age of 12 and 14.

Other than cannabis/weed, children and young people surveyed mentioned cocaine/crack cocaine, LSD, PCP, heroin, nicotine, ketamine, cigarettes, and vapes as substances they have taken.

Young people who said they suffered from crime victimisation were 3 times more likely to consume alcohol, 14 times more likely to use cannabis and 7 times more likely to use any other illegal substance than children who had not experienced victimisation. They were also at higher risk of using drugs daily or almost every day (28%); 3 times more likely than those who had not experience victimisation.

Drugs and social media

60% of children said they had seen violent content on social media in the last year. Some demographic groups (including girls and Black children) were more likely than others to have seen violent content on social media.

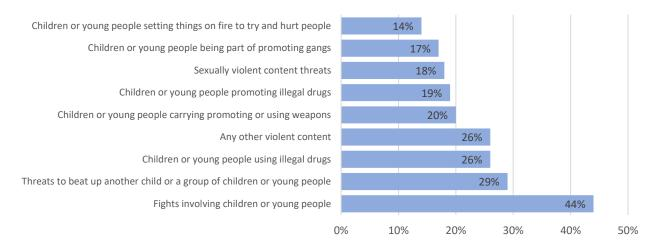


Figure 75: Type of violent content children and young people reported seeing on social media

Source: Serious Violence in West Sussex Survey

In the figure above we can see how "Children or young people using illegal drugs" was cited as the third type of violent content children reported seeing on social media (seen by 26% of respondents), "Children or young people promoting illegal drugs" (19%) and "Children or young people being part of promoting gangs" (17%).



Safety concerns

School, at home, in entertainment venues (cinema/restaurants), and the homes of family and friends were locations mentioned by young people as being where they felt safe.

The locations where most young people said they felt unsafe were: secluded alleys, paths, underpasses and town centres. When asked for specific locations, they mentioned local parks, woods and other recreational spaces.

Worthing – Hotspot analysis

1,103 children and young people said that they spent most of their time in Worthing.

19% of children and young people in Worthing mentioned that Worthing is unsafe for them especially around night time venues, public transport or the street, especially around town centre.

Older respondents were particularly concerned about their safety in public parks, forest or other open space.

Respondents in Worthing West cited that the feel unsafe around local schools and some neighbourhoods in Durrington.

Respondents in Worthing East mentioned as unsafe area Worthing town centre at night and around train stations. Also, children and young people mentioned areas around local schools, leisure centres and parks.

How safety can be improved (suggestions made by children and young people)

49% of respondents proposed measures like "more street lights"; "more security cameras"; and "less alleyways" in order to improve community safety. Other themes mentioned were: increasing and improving policing, stopping gangs, stopping possession and use of weapons, strengthening accountability for perpetrators of crime, and online safety.

"More youth clubs" and "more safe places for [young] people to socialise" were mentioned as a way that would help to address challenges they face as well as "more activities and things to do".

Also some respondents said there should be increased support from charities, mental health professionals and schools, with suggestions on education to prevent judgement, change attitudes and stop bullying and antisocial behaviour. Some young people also mentioned they could benefit from financial support and reduced costs to be able to overcome challenges.

30% of young people raised issues regarding drug use, alcohol, vaping and smoking, and for 23% of respondents it was a priority addressing the use and access to drugs and alcohol.

Young People stated they had concerns about social media, but were unsure about how this could be tackled.



Serious Violence in West Sussex's Survey – Key points

- Most young people surveyed said that they thought violent crime has increased over the last year, and 34% think that the main reason some young people committed violence was due to; be under the influence of drugs, supporting a drug habit or selling drugs.
- Young people surveyed who said they had been a victim of a crime in the last 12 months were 7 times more likely to have joined a gang and were 11 times more likely to have carried a weapon, compared to those who had not been a victim.
- 2% of respondents said they had used an illegal drug in the last 12 months. Consumption of drugs (and alcohol) was strongly linked to other vulnerabilities, especially crime victimisation,
- A high proportion of children said they had seen violent content on social media, 26% have seen
 "Children or young people using illegal drugs", 19% "Children or young people promoting illegal
 drugs" and 17% "Children or young people being part of promoting gangs".
- Regarding ways to improve their safety, 6% of children and young people mentioned stopping gangs. 16% identified a need for more support from charities, mental health professionals, and schools.
- Addressing the use of and access to drugs and alcohol was a priority for 23% of respondents.

Dissemination Plan